CGA LICENCED PREMISES

© 2024 CACI Limited and all other applicable third party notices (CGA) can be found at www.caci.co.uk/copyrightnotices.pdf

Area:	P03939_Conway Inn, Aberdare, CF44 7DG (1
Base:	Great Britain

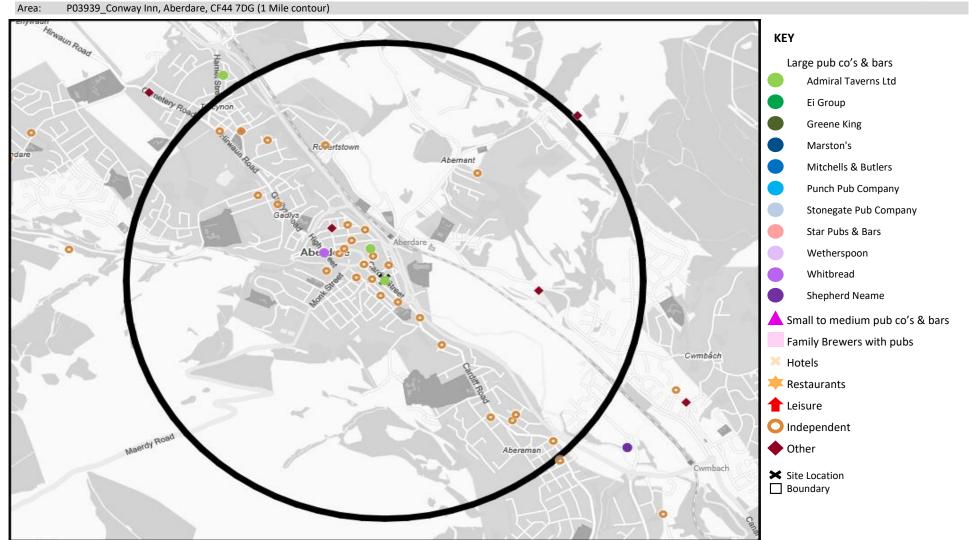
Year: 2023

Licence Type	Profile	Per 1000 Pop (Area)	Per 1000 Pop (Base)	Index	0	100	200
Pubs & Full On	24	182.1	81.7	223			
Proprietary Club	2	15.2	7.3	208			
Registered Club	8	60.7	28.2	216			
Restaurant	4	30.3	32.1	95			
Residential	0	0.0	2.7	0			

Name	Description	License Type	Owner Name	Postcode
Aberdare Masonic Hall	Independent Free	Registered Club	Independent Free	CF44 7AP
Ynyscynon Inn	*Other Small Retail Groups	Pubs & Full On	*Other Small Retail Groups	CF44 OPA
Aberdare Golf Club	Independent Free	Registered Club	Independent Free	CF44 ORY
Rock Inn	Independent Free	Pubs & Full On	Independent Free	CF44 6RB
Blaengwawr Inn	Independent Free	Pubs & Full On	Independent Free	CF44 6HX
Plough Inn	Independent Free	Pubs & Full On	Independent Free	CF44 6PY
Temple Bar	Independent Free	Pubs & Full On	Independent Free	CF44 6UU
Aberdare Constitutional Club	Independent Free	Registered Club	Independent Free	CF44 7AE
Spice Corner	Independent Free	Restaurant	Independent Free	CF44 7AT
Peppers Restaurant	Independent Free	Restaurant	Independent Free	CF44 7AP
Gloster Arms	Independent Free	Pubs & Full On	Independent Free	CF44 7AU
Cambrian Inn Hotel	*Other Small Retail Groups	Pubs & Full On	*Other Small Retail Groups	CF44 7BB
Aberaman Ex-Servicemens Club	Independent Free	Registered Club	Independent Free	CF44 6UR
Aberaman Rugby Club	Independent Free	Registered Club	Independent Free	CF44 7BP
Whitcombe Inn	Independent Free	Pubs & Full On	Independent Free	CF44 7DA
Conway Inn	Admiral Taverns Ltd	Pubs & Full On	Admiral Taverns Ltd	CF44 7DG
New Market Tavern	Independent Free	Pubs & Full On	Independent Free	CF44 7DY
Raf Aberdare	Independent Free	Registered Club	Independent Free	CF44 7EP
Full Moon	Independent Free	Pubs & Full On	Independent Free	CF44 7HH
Bute Arms	Independent Free	Pubs & Full On	Independent Free	CF44 7LB
Cynon Valley Club Institute	Independent Free	Registered Club	Independent Free	CF44 7LB
Pickled Peppers	Admiral Taverns Ltd	Pubs & Full On	Admiral Taverns Ltd	CF44 7RW
White Lion Hotel	Independent Free	Pubs & Full On	Independent Free	CF44 8AE
Beehive Inn	Independent Free	Pubs & Full On	Independent Free	CF44 8BG
Harlequins Bowls Club	Independent Free	Registered Club	Independent Free	CF44 8EL
Gadlys Arms	Independent Free	Restaurant	Independent Free	CF44 8EY
Welsh Harp & Cross Inn	Independent Free	Pubs & Full On	Independent Free	CF44 8LU
Mount Pleasant Hotel	Unknown	Pubs & Full On	Unknown	CF44 8NG
Judges	Independent Free	Proprietary Club	Independent Free	CF44 7DY
Cues Snooker Club	Independent Free	Proprietary Club	Independent Free	CF44 6RB
Marquis	Independent Free	Pubs & Full On	Independent Free	CF44 7EN
Yr Ieuan Ap Iago	Wetherspoons GB	Pubs & Full On	Wetherspoons GB	CF44 7AA
Coliseum Theatre	Independent Free	Pubs & Full On	Independent Free	CF44 8NG
Elliots	Independent Free	Pubs & Full On	Independent Free	CF44 7LL
Prince Of Wales	Independent Free	Pubs & Full On	Independent Free	CF44 7LB
Davids	Independent Free	Restaurant	Independent Free	CF44 7DG
Bert & Ernie	Independent Free	Pubs & Full On	Independent Free	CF44 7ED
National Tap	Independent Free	Pubs & Full On	Independent Free	CF44 7EG



MAP OF AREA



© 2024 CACI Limited and all other applicable third party notices (CGA) can be found at www.caci.co.uk/copyrightnotices.pdf Source: OS Open Data 2018





acorn

© 2024 CACI Limited and all other applicable third party notices (Acorn) can be found at www.caci.co.uk/copyrightnotices.p

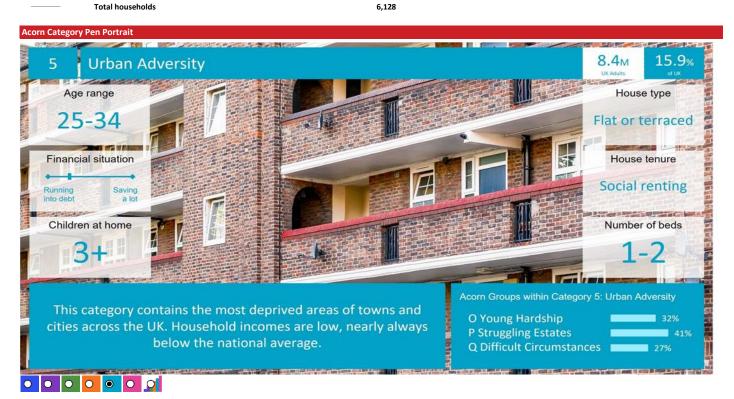
CATEGORY	GROUP	ТҮРЕ	МАР	WHAT IS ACORN?

ACORN CATEGORY PROFILE - HOUSEHOLDS

- P03939_Conway Inn, Aberdare, CF44 7DG (1 Mile contour) Area:
- Base: Great Britain
- 2023 Year:

Acorn Cat	egory D	escription	Area Profile	% for Area	% for Base	Index 0	100	200
\bigcirc	1	Affluent Achievers	313	5.1	22.1	23		
Ō	2	Rising Prosperity	63	1.0	10.2	10		
0	3	Comfortable Communities	1,066	17.4	26.5	66		
\bigcirc	4	Financially Stretched	3,271	53.4	23.7	225		
٥	5	Urban Adversity	1,403	22.9	17.2	133		
0	6	Not Private Households	12	0.2	0.3	57		
d	Grank							

Total households







acorn

© 2024 CACI Limited and all other applicable third party notices (Acorn) can be found at www.caci.co.uk/copyrightnotices.pdf

	CATEGORY	GROUP	Түре	МАР	WHAT IS ACORN?
--	----------	-------	------	-----	----------------

ACORN GROUP PROFILE - HOUSEHOLDS

- Area: P03939_Conway Inn, Aberdare, CF44 7DG (1 Mile contour)
- Base: Great Britain
- Year: 2023

Group Des	scription	Area Profile	% for Area	% for Base	Index 0	100	
1. Afflue	nt Achievers						
1.A	Lavish Lifestyles	0	0.0	1.1	0		
1.B	Executive Wealth	171	2.8	11.3	25		
1.C	Mature Money	142	2.3	9.6	24		
2. Rising	Prosperity						
2.D	City Sophisticates	0	0.0	3.8	0		
2.E	Career Climbers	63	1.0	6.4	16		
3. Comfo	rtable Communities						
3.F	Countryside Communities	328	5.4	5.7	93		
3.G	Successful Suburbs	358	5.8	6.0	98	Ī	
3.H	Steady Neighbourhoods	212	3.5	7.4	47		
3.1	Comfortable Seniors	110	1.8	2.9	63		
3.J	Starting Out	58	0.9	4.6	21		
4. Financ	ially Stretched						
4.K	Student Life	0	0.0	2.5	0		
4.L	Modest Means	2,776	45.3	8.0	567		
4.M	Striving Families	212	3.5	7.4	46		
4.N	Poorer Pensioners	283	4.6	5.8	80		
5. Urban	Adversity						
5.0	Young Hardship	1,403	22.9	6.3	366		
5.P	Struggling Estates	0	0.0	5.7	0		
5.Q	Difficult Circumstances	0	0.0	5.2	0		
6. Not <u>Pr</u>	ivate Households						
6.R	Not Private Households	12	0.2	0.3	57		
Total h	ouseholds	6,128					

Acorn Group Pen Portrait

6	Not Private Households		790ĸ	1.5%
of th The ca R: Not	are postcodes where the bulk ne residents are not living in private households. ategory forms a single group, t private households, which is o-divided into three types:	munal population – ommodation that may be unoccupied for part of the y he accommodation regularly change. Other active con ht include hostels, children's homes, refuges and loca travellers.	ear, or where mmunal al authority consumers. T ts where due t ar consumers. I	o their 🛛 📆
		© _R Ω		





acorn

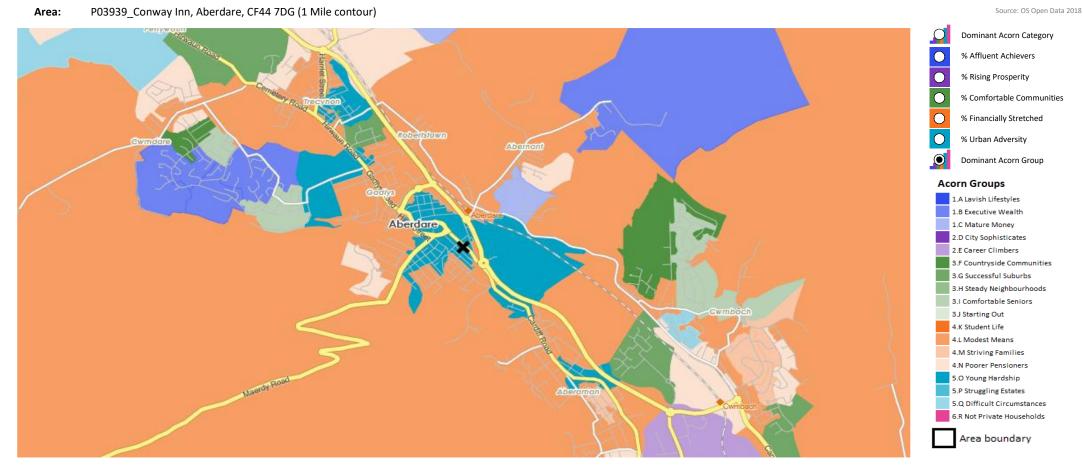
	_						_		
CATEGORY		GROUP	ТУРЕ		МАР			WHAT IS ACC	DRN?
ACORN TYPE PRO	FILE	- HOUSEHOLDS							
Area: P03939_Conway Inn, A Base: Great Britain Year: 2023	berdare,	CF44 7DG (1 Mile contour)		© 2024 CACI Limited	and all other applicab	le third party notice	s (Acorn) can b		to.uk/copyrightnotices.pdf
Acorn Type Description				Area Profile	% for Area	% for Base	Index	0 1	00 200
1. Affluent Achievers 1.A Lavish Lifestyles									
1.8 Executive Wealth	1.A.1 1.A.2 1.A.3	Exclusive enclaves Metropolitan money Large house luxury		0 0 0	0.0 0.0 0.0	0.1 0.1 0.9	0 0 0		
	1.B.4 1.B.5 1.B.6 1.B.7 1.B.8 1.B.9	Asset rich families Wealthy countryside commuters Financially comfortable families Affluent professionals Prosperous suburban families Well-off edge of towners		59 0 112 0 0 0	1.0 0.0 1.8 0.0 0.0 0.0	2.6 2.5 2.2 0.9 1.5 1.6	36 0 82 0 0 0		
1.C Mature Money	1.C.10	- Better-off villagers Settled suburbia, older people		25 29 88 0	0.4 0.5 1.4 0.0	3.1 2.8 2.5 1.3	13 17 58 0	-	
2. Rising Prosperity 2.D City Sophisticates	2 D 14	Townhouse cosmopolitans		0	0.0	0.7	0		_
3.5. Course Climbon	2.D.15 2.D.16	Younger professionals in smaller Metropolitan professionals Socialising young renters	flats	0 0 0	0.0 0.0 0.0 0.0	1.5 0.7 1.0	0 0 0		
2.E Career Climbers	2.E.19	Career driven young families First time buyers in small, moder Mixed metropolitan areas	n homes	63 0 0	1.0 0.0 0.0	2.0 3.4 1.0	52 0 0		
3. Comfortable Communities 3.F Countryside Communities	2 5 21	Forms and sottages		0	0.0	1 5	0		_
3.G Successful Suburbs	3.F.22 3.F.23	Farms and cottages Older couples and families in rura Owner occupiers in small towns a	and villages	61 267	1.0 4.4	1.5 1.0 3.2	99 136		
3.H Steady Neighbourhoods	3.G.25	Comfortably-off families in mode Larger family homes, multi-ethni Semi-professional families, owne	c areas	244 0 114	4.0 0.0 1.9	2.7 0.8 2.4	148 0 77		÷.,
3.I Comfortable Seniors	3.H.28	Suburban semis, conventional at Owner occupied terraces, average Established suburbs, older familie	ge income	109 0 103	1.8 0.0 1.7	3.5 1.6 2.3	51 0 72	-	
3.J Starting Out	3.I.30 3.I.31	Older people, neat and tidy neigh Elderly singles in purpose-built ac	ccommodation	110 0 0	1.8 0.0 0.0	2.4 0.5	76 0 0		
4. Financially Stretched	3.J.32 3.J.33	Educated families in terraces, you Smaller houses and starter home		58	0.9	2.2 2.4	39		
4.K Student Life	4.K.35	Student flats and halls of residen Term-time terraces Educated young people in flats a		0 0 0	0.0 0.0 0.0	0.3 0.2 1.9	0 0 0		
4.L Modest Means	4.L.37 4.L.38	Low cost flats in suburban areas Semi-skilled workers in tradition Fading owner occupied terraces	al neighbourhoods	222 336 2,218 0	3.6 5.5 36.2 0.0	1.4 2.6 2.9 1.0	251 209 1,240 0	_	=
4.M Striving Families	4.M.41 4.M.42 4.M.43	Labouring semi-rural estates Struggling young families in post- Families in right-to-buy estates Post-war estates, limited means	war terraces	0 12 0 200	0.0 0.2 0.0 3.3	1.6 1.6 2.0 2.2	0 12 0 150	-	
4.N Poorer Pensioners	4.N.45 4.N.46 4.N.47	Pensioners in social housing, sem Elderly people in social rented fla Low income older people in smal Pensioners and singles in social r	nis and terraces nts Iler semis	0 60 25 198	0.0 1.0 0.4 3.2	0.8 1.0 2.2 1.7	0 95 18 189		-
5. Urban Adversity 5.0 Young Hardship							-		
5.P Struggling Estates	5.0.50	Young families in low cost private Struggling younger people in mix Young people in small, low cost t	ed tenure	42 23 1,338	0.7 0.4 21.8	2.2 1.8 2.3	31 21 964		
	5.P.53 5.P.54 5.P.55	Poorer families, many children, t Low income terraces Multi-ethnic, purpose-built estat Deprived and ethnically diverse i Low income large families in soci	es n flats	0 0 0 0 0	0.0 0.0 0.0 0.0 0.0	1.6 0.8 1.0 0.7 1.6	0 0 0 0		
5.Q Difficult Circumstances 6. Not Private Households	5.Q.58	Social rented flats, families and s Singles and young families, some Deprived areas and high-rise flat	receiving benefits	0 0 0	0.0 0.0 0.0	1.5 1.8 2.0	0 0 0		
6.R Not Private Households	6.R.61	Active communal population Inactive communal population Business areas without resident	population	0 12 0	0.0 0.2 0	0.1 0.3 0	0 69 0	_	
		Total households		6,128					





DOMINANT ACORN GROUP - HOUSEHOLDS

© 2024 CACI Limited and all other applicable third party notices (Acorn) can be found at www.caci.co.uk/copyrightnotices.pdf

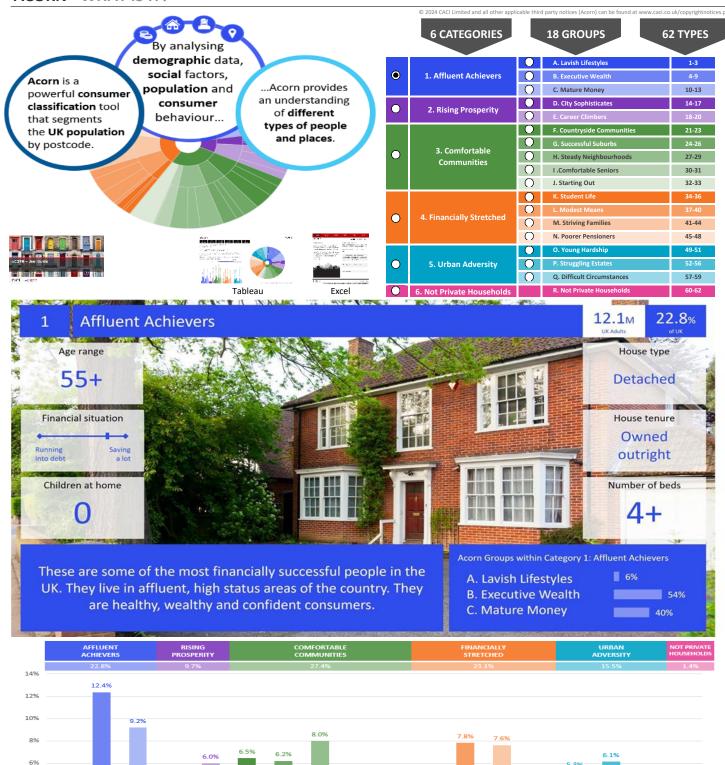


CACI

acorn

	CATEGORY	GROUP	ТҮРЕ	МАР	WHAT IS ACORN?
--	----------	-------	------	-----	----------------

ACORN - WHAT IS IT?



4%

Page 7 of 8 01/03/2024

United Kingdom

3.0 GVS

4.3%

4 19

6.P. Not

4.5%

A.M. Stivingers

A.L. Modest Me



MAP OF AREA

© 2024 CACI Limited and all other applicable third party notices can be found at www.caci.co.uk/copyrightnotices.pdf Source: OS Open Data 2018

