

## **CGA LICENCED PREMISES**

© 2024 CACI Limited and all other applicable third party notices (CGA) can be found at www.caci.co.uk/copyrightnotices.pdf

#### Area: P03474\_Saddlers Arms, Walsall, WS3 3PS (1 Base: Great Britain

Year: 2023

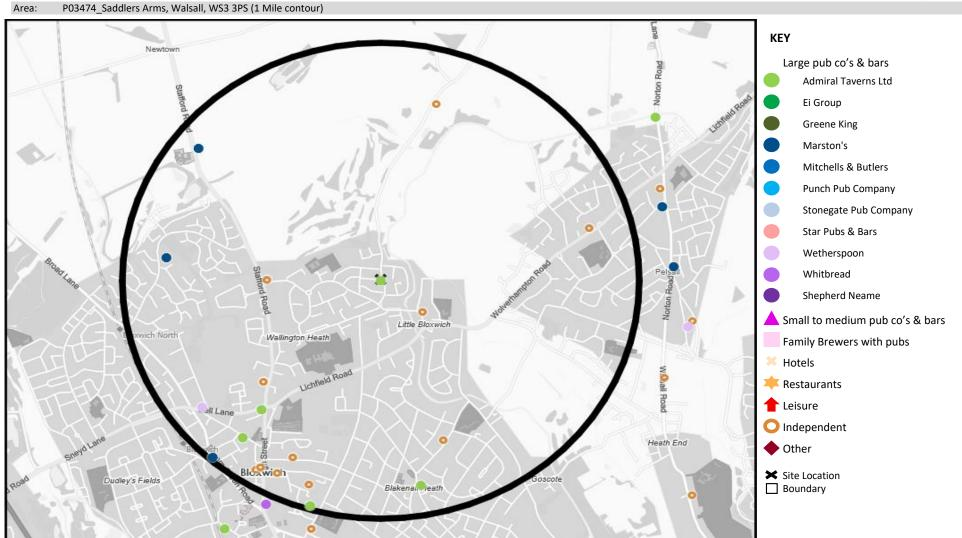
Licence Type	Profile	Per 1000 Pop (Area)	Per 1000 Pop (Base)	Index	0	100	200
Pubs & Full On	13	60.7	81.7	74			
Proprietary Club	2	9.3	7.3	128			
Registered Club	5	23.3	28.2	83			
Restaurant	2	9.3	32.1	29			
Residential	0	0.0	2.7	0			

Name	Description	License Type	Owner Name	Postcode
Masons Bar And Restaurant	Independent Free	Pubs & Full On	Independent Free	WS 6 6AZ
Kings Head	Admiral Taverns Ltd	Pubs & Full On	Admiral Taverns Ltd	WS 3 1LU
Green Rock Tavern	Independent Free	Pubs & Full On	Independent Free	WS 3 1NG
Spotted Cow	Admiral Taverns Ltd	Pubs & Full On	Admiral Taverns Ltd	WS 3 2EZ
Romping Cat	Marston's	Pubs & Full On	Marston's	WS 3 2HN
Bell Inn	Admiral Taverns Ltd	Pubs & Full On	Admiral Taverns Ltd	WS 3 2JN
Gulshan Restaurant	Independent Free	Restaurant	Independent Free	WS 3 2JH
Sir Robert Peel	Stonegate Pub Company	Pubs & Full On	Stonegate Pub Company	WS 3 2JS
Old Hall Snooker Club	Independent Free	Proprietary Club	Independent Free	WS 3 3HJ
Bloxwich Memorial Club	Independent Free	Registered Club	Independent Free	WS 3 3HP
Bloxwich Excelsior Club & Institute	Independent Free	Registered Club	Independent Free	WS 3 3HS
Queens Head	Admiral Taverns Ltd	Pubs & Full On	Admiral Taverns Ltd	WS 3 3JQ
Prince Of Wales	Independent Free	Pubs & Full On	Independent Free	WS 3 3LG
Bloxwich Sports Club	Independent Free	Registered Club	Independent Free	WS 3 3NJ
Fishley Park Golf Range	Independent Free	Proprietary Club	Independent Free	WS 3 5AE
Bloxwich Golf Club	Independent Free	Registered Club	Independent Free	WS 3 3PQ
Saddlers	Admiral Taverns Ltd	Pubs & Full On	Admiral Taverns Ltd	WS 3 3PS
Sultan Cottage	Independent Free	Restaurant	Independent Free	WS 3 4AD
Ivy House	Marston's	Pubs & Full On	Marston's	WS 6 6AZ
, One Man & His Dog	Marston's	Pubs & Full On	Marston's	WS 3 3UB
Beacon Way	Independent Free	Pubs & Full On	Independent Free	WS 3 3DW
Bloxwich Cricket Club	Independent Free	Registered Club	Independent Free	WS 3 3NJ





### MAP OF AREA



© 2024 CACI Limited and all other applicable third party notices (CGA) can be found at www.caci.co.uk/copyrightnotices.pdf Source: OS Open Data 2018





## acorn

© 2024 CACI Limited and all other applicable third party notices (Acorn) can be found at www.caci.co.uk/copyrightnotices.p

|--|

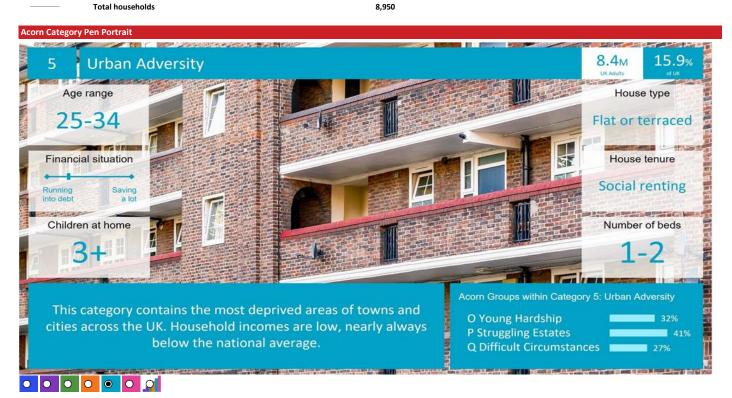
### **ACORN CATEGORY PROFILE - HOUSEHOLDS**

Area:	P03474_	_Saddlers Arms,	Walsall,	WS3 3PS (	1 Mile contour)

- Great Britain Base:
- Year: 2023

Acorn Cat	egory D	escription	Area Profile	% for Area	% for Base	Index 0	100	200
0	1	Affluent Achievers	1,429	16.0	22.1	72		
$\odot$	2	Rising Prosperity	118	1.3	10.2	13		
Ô	3	Comfortable Communities	1,788	20.0	26.5	75		
$\bigcirc$	4	Financially Stretched	3,295	36.8	23.7	155		
٢	5	Urban Adversity	2,273	25.4	17.2	148		
0	6	Not Private Households	47	0.5	0.3	153		
O	Graph	'n						

Total households





### acorn

© 2024 CACI Limited and all other applicable third party notices (Acorn) can be found at www.caci.co.uk/copyrightnotices.pdf

2.3M

4.3%

	CATEGORY	GROUP	Түре	МАР	WHAT IS ACORN?
--	----------	-------	------	-----	----------------

### ACORN GROUP PROFILE - HOUSEHOLDS

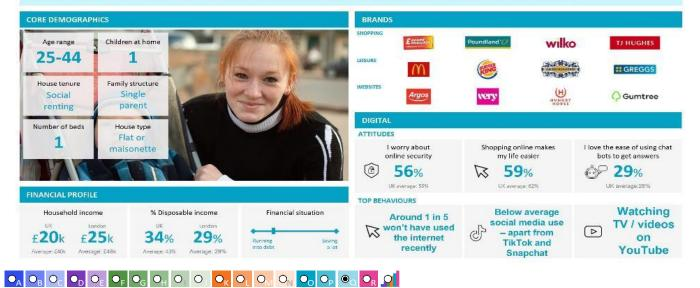
- Area: P03474\_Saddlers Arms, Walsall, WS3 3PS (1 Mile contour)
- Base: Great Britain
- Year: 2023

Group Des	cription	Area Profile	% for Area	% for Base	Index 0	100	
1. Affluer	nt Achievers						
1.A	Lavish Lifestyles	3	0.0	1.1	3		
1.B	Executive Wealth	845	9.4	11.3	83		
1.C	Mature Money	581	6.5	9.6	67		
2. Rising	Prosperity						
2.D	City Sophisticates	0	0.0	3.8	0		
2.E	Career Climbers	118	1.3	6.4	21		
3. Comfo	rtable Communities						
3.F	Countryside Communities	55	0.6	5.7	11		
3.G	Successful Suburbs	333	3.7	6.0	62		
3.H	Steady Neighbourhoods	796	8.9	7.4	120		
3.1	Comfortable Seniors	371	4.1	2.9	145		
3.J	Starting Out	233	2.6	4.6	57		
4. Financi	ially Stretched						
4.K	Student Life	0	0.0	2.5	0		
4.L	Modest Means	660	7.4	8.0	92		
4.M	Striving Families	1,723	19.3	7.4	258		
4.N	Poorer Pensioners	912	10.2	5.8	177		
5. Urban	Adversity						
5.0	Young Hardship	243	2.7	6.3	43		
5.P	Struggling Estates	891	10.0	5.7	175		
5.Q	Difficult Circumstances	1,139	12.7	5.2	243		
6. Not Pri	ivate Households						
6.R	Not Private Households	47	0.5	0.3	153		
Total ho	ouseholds	8,950					

#### Acorn Group Pen Portrait

### Q Difficult Circumstances

Young adults, many of whom are single parents, enduring hardship. Generally these are streets with a higher proportion of younger people. The bulk of the housing is flats rented from the council or housing association although there may also be some socially rented terraced housing.





## acorn

CATEGORY		GROUP	ТҮРЕ		МАР			WHAT IS ACORN?
ACORN TYPE PRO	FILE	- HOUSEHOLDS		© 2024 CACI Limited a	ind all other applicable	third party notices	(Acorn) can b	e found at www.caci.co.uk/copyrightnotices.pdf
Area: P03474_Saddlers Arms Base: Great Britain	, Walsall	, WS3 3PS (1 Mile contour)						Sort by:
<b>Year:</b> 2023								Pofile %
Acorn Type Description				Area Profile	% for Area %	6 for Base	Index	0 100 200
1. Affluent Achievers 1.A Lavish Lifestyles								
1.B Executive Wealth	1.A.1 1.A.2 1.A.3	Exclusive enclaves Metropolitan money Large house luxury		0 0 3	0.0 0.0 0.0	0.1 0.1 0.9	0 0 4	
	1.B.4 1.B.5 1.B.6	Asset rich families Wealthy countryside commuters Financially comfortable families		151 0 584	1.7 0.0 6.5	2.6 2.5 2.2	64 0 <b>294</b>	
	1.B.7 1.B.8	Affluent professionals Prosperous suburban families		0 0	0.0 0.0	0.9 1.5	0 0	
1.C Mature Money	1.B.9 1.C.10	Well-off edge of towners Better-off villagers		110 1	1.2 0.0	1.6 3.1	76 0	
2. Rising Prosperity	1.C.12	Settled suburbia, older people Retired and empty nesters Upmarket downsizers		143 400 37	1.6 4.5 0.4	2.8 2.5 1.3	57 <b>181</b> 32	
2.D City Sophisticates		Townhouse cosmopolitans		0	0.0	0.7	0	
2.E Career Climbers	2.D.16	Younger professionals in smaller Metropolitan professionals Socialising young renters	flats	0 0 0	0.0 0.0 0.0	1.5 0.7 1.0	0 0 0	
	2.E.19	Career driven young families First time buyers in small, moder Mixed metropolitan areas	n homes	100 17 1	1.1 0.2 0.0	2.0 3.4 1.0	57 6 1	_
3. Comfortable Communities 3.F Countryside Communities	3 E 21	Farms and cottages		0	0.0	1.5	0	
3.G Successful Suburbs	3.F.21 3.F.22 3.F.23	Older couples and families in rura		0 55	0.0 0.0 0.6	1.5 1.0 3.2	0 19	
2 Li Staadu Naishhaushaada	3.G.25	Comfortably-off families in mode Larger family homes, multi-ethnio Semi-professional families, owne	c areas	333 0 0	3.7 0.0 0.0	2.7 0.8 2.4	<b>138</b> 0 0	
3.H Steady Neighbourhoods	3.H.28	Suburban semis, conventional att Owner occupied terraces, averag Established suburbs, older familie	e income	705 0 91	7.9 0.0 1.0	3.5 1.6 2.3	<b>227</b> 0 43	
3.I Comfortable Seniors 3.J Starting Out	3.I.30 3.I.31	Older people, neat and tidy neigh Elderly singles in purpose-built ac		351 20	3.9 0.2	2.4 0.5	<b>165</b> 46	
	3.J.32 3.J.33	Educated families in terraces, you Smaller houses and starter home		50 183	0.6 2.0	2.2 2.4	26 85	-
4. Financially Stretched 4.K Student Life	4 K 34	Student flats and halls of residen	re	0	0.0	0.3	0	
4.L Modest Means	4.K.35 4.K.36	Term-time terraces Educated young people in flats ar		0 0	0.0 0.0	0.2 1.9	0 0	
	4.L.38 4.L.39	Low cost flats in suburban areas Semi-skilled workers in traditiona Fading owner occupied terraces High occupancy terraces, cultural		53 455 152 0	0.6 5.1 1.7 0.0	1.4 2.6 2.9 1.0	41 <b>193</b> 58 0	
4.M Striving Families	4.M.41	Labouring semi-rural estates		0	0.0	1.6	0	
	4.M.43	Struggling young families in post- Families in right-to-buy estates Post-war estates, limited means	wai leiidles	214 1,076 433	2.4 12.0 4.8	1.6 2.0 2.2	146 590 222	
4.N Poorer Pensioners	4.N.46 4.N.47	Pensioners in social housing, sem Elderly people in social rented fla Low income older people in smal	ts Ier semis	202 131 217	2.3 1.5 2.4	0.8 1.0 2.2	287 142 108	
5. Urban Adversity	4.N.48	Pensioners and singles in social re	ented flats	362	4.0	1.7	237	
5.0 Young Hardship	5.0.50	Young families in low cost private Struggling younger people in mix Young people in small, low cost to	ed tenure	77 55 111	0.9 0.6 1.2	2.2 1.8 2.3	39 34 55	-
5.P Struggling Estates		Low income terraces		193 0	2.2 0.0	1.6 0.8	<b>138</b> 0	
	5.P.55	Multi-ethnic, purpose-built estate Deprived and ethnically diverse in Low income large families in socia	n flats	0 0 698	0.0 0.0 7.8	1.0 0.7 1.6	0 0 <b>487</b>	
5.Q Difficult Circumstances	5.Q.57 5.Q.58	Social rented flats, families and si Singles and young families, some Deprived areas and high-rise flats	ingle parents receiving benefits	120 377 642	1.3 4.2 7.2	1.5 1.8 2.0	89 239 364	-
6. Not Private Households 6.R Not Private Households			,					
	6.R.61	Active communal population Inactive communal population Business areas without resident p	population	0 47 0	0.0 0.5 0	0.1 0.3 0	0 184 0	
		Total households		8,950				



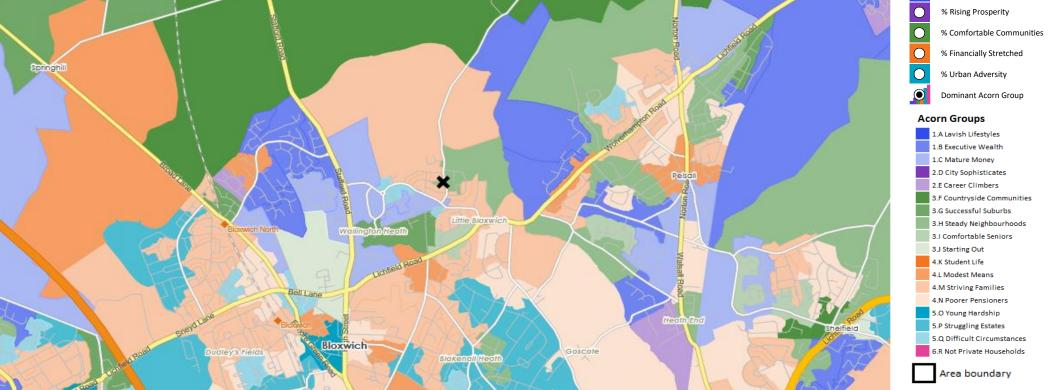
Area:

© 2024 CACI Limited and all other applicable third party notices (Acorn) can be found at www.caci.co.uk/copyrightnotices.pdf



### **DOMINANT ACORN GROUP - HOUSEHOLDS**

P03474\_Saddlers Arms, Walsall, WS3 3PS (1 Mile contour) Source: 05 Open Data 2018 Dominant Acorn Category Affluent Achievers % Rising Prosperity % Comfortable Communities



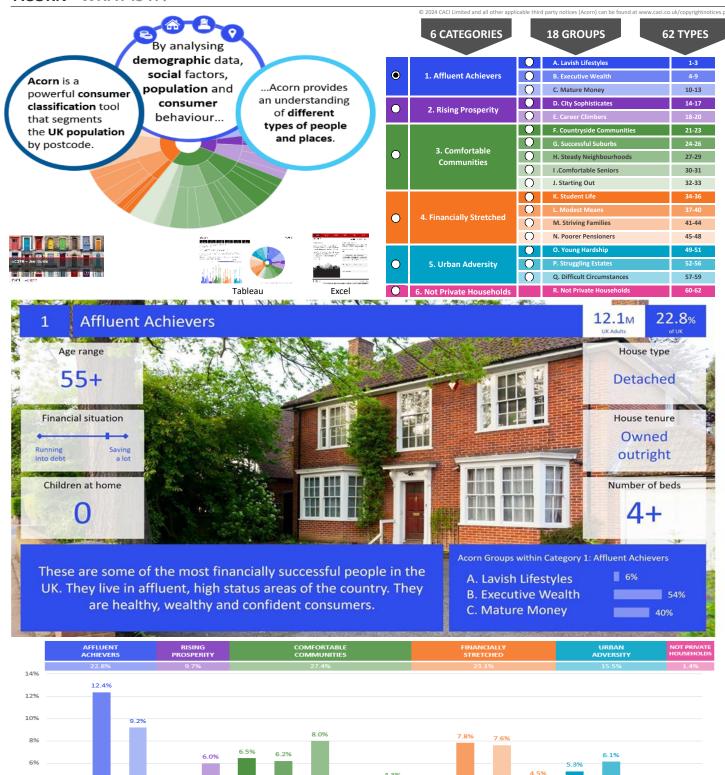


# AC

# acorn

CATEGORY     GROUP     TYPE     MAP     WHAT IS ACORN?		CATEGORY	GROUP	ТҮРЕ	МАР	WHAT IS ACORN?
--	--	----------	-------	------	-----	----------------

ACORN - WHAT IS IT?



Powered by InSite www.caci.co.uk

4%

Page 7 of 8 28/02/2024

United Kingdom

3.0 GVS

4.3%

A.M. Stivingers

A.L. Modest Me

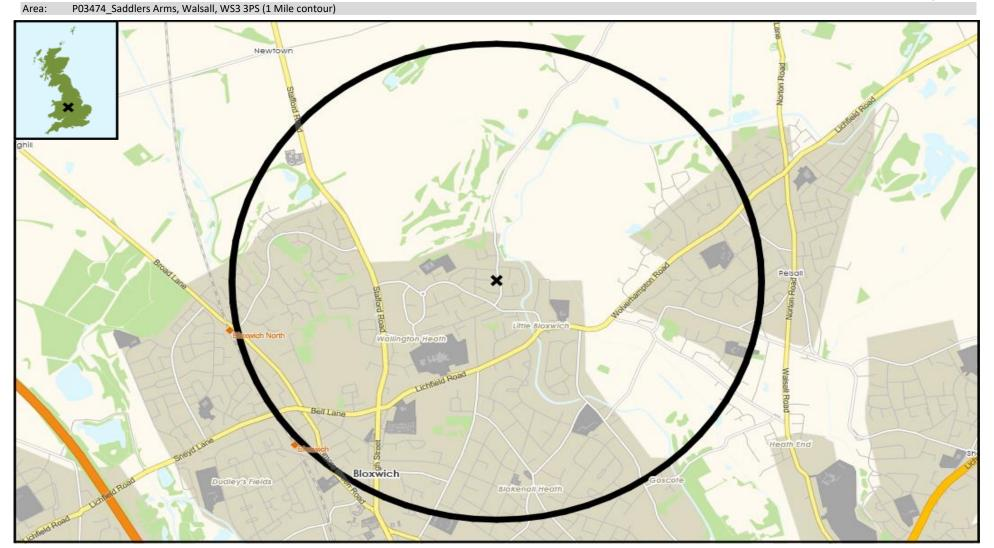
4 19

6.P. Not



## MAP OF AREA

© 2024 CACI Limited and all other applicable third party notices can be found at www.caci.co.uk/copyrightnotices.pdf Source: OS Open Data 2018



Powered by InSite www.caci.co.uk