

CGA LICENCED PREMISES

© 2024 CACI Limited and all other applicable third party notices (CGA) can be found at www.caci.co.uk/copyrightnotices.pdf

Area: P04122_Nags Head Wine Bar, Braintree, CM Base: Great Britain

Year: 2023

Licence Type	Profile	Per 1000 Pop (Area)	Per 1000 Pop (Base)	Index	0	100	200
Pubs & Full On	19	62.6	81.7	77			
Proprietary Club	4	13.2	7.3	181			
Registered Club	7	23.1	28.2	82			
Restaurant	12	39.6	32.1	123			
Residential	1	3.3	2.7	123			

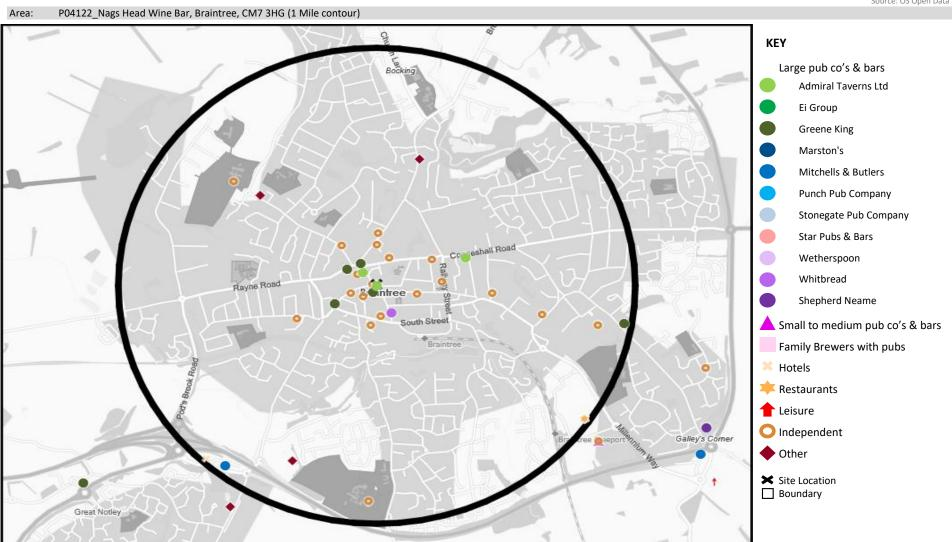
Name	Description	License Type	Owner Name	Postcode
Lounge India	Independent Free	Restaurant	Independent Free	CM 7 3QD
Eagle Tavern	Admiral Taverns Ltd	Pubs & Full On	Admiral Taverns Ltd	CM 7 9ER
O Gradys	Unknown	Pubs & Full On	Unknown	CM 7 5RL
Howard Hall Club	Independent Free	Registered Club	Independent Free	CM 7 9AA
White Hart Hotel	Greene King	Pubs & Full On	Greene King	CM 7 9AB
Angel	Unknown	Pubs & Full On	Unknown	CM 7 9AT
Bull	Greene King	Pubs & Full On	Greene King	CM 7 3HJ
Tomo's Tavern	Independent Free	Pubs & Full On	Independent Free	CM 7 2TH
Nags Head Wine Bar	Admiral Taverns Ltd	Pubs & Full On	Admiral Taverns Ltd	CM 7 3HG
Manor Plaice	Independent Free	Restaurant	Independent Free	CM 7 3HP
Eastern Aroma	Independent Free	Restaurant	Independent Free	CM 7 3JD
Orange Tree	Greene King	Pubs & Full On	Greene King	CM 7 3PH
Braintree & Crittall Football	Independent Free	Registered Club	Independent Free	CM 7 3DE
Swiss Bell	FB Taverns Ltd	Pubs & Full On	FB Taverns Ltd	CM 7 9UL
Braintree Liberal Club	Independent Free	Registered Club	Independent Free	CM 7 9ES
Chop Bistro	Independent Free	Restaurant	Independent Free	CM 7 1ES
Braintree Bowling Club	Independent Free	Registered Club	Independent Free	CM 7 2PA
Horse & Groom	Greene King	Pubs & Full On	Greene King	CM 7 2QA
Braintree Constitutional Club	Independent Free	Registered Club	Independent Free	CM 7 1TY
Swan	Admiral Taverns Ltd	Pubs & Full On	Admiral Taverns Ltd	CM 7 1UL
Boars Head	Greene King	Pubs & Full On	Greene King	CM 7 1JS
Black Notley Hall Club	Independent Free	Registered Club	Independent Free	CM 7 1WX
Picture Palace	Wetherspoons GB	Pubs & Full On	Wetherspoons GB	CM 7 3HA
Braintree Leisure Centre	Independent Free	Proprietary Club	Independent Free	CM 7 1FF
Sportsman Snooker Club	Independent Free	Proprietary Club	Independent Free	CM 7 3QX
Prezzo	Prezzo plc	Restaurant	Prezzo plc	CM77 8YH
Pizza Express	Hony Capital	Restaurant	Hony Capital	CM77 8YH
Nandos	Nandos Restaurants	Restaurant	Nandos Restaurants	CM77 8YH
Tgi Fridays	TGI Fridays UK Limited	Restaurant	TGI Fridays UK Limited	CM77 8YH
Namco Funscape	Namco Group	Proprietary Club	Namco Group	CM77 8YH
Lounge	Independent Free	Pubs & Full On	Independent Free	CM 7 3HG
Merchant Spice	Independent Free	Restaurant	Independent Free	CM 7 3HA
Express By Holiday Inn	Atlas Hotels	Pubs & Full On	Atlas Hotels	CM77 7AB
China Dynasty	Independent Free	Restaurant	Independent Free	CM 7 9DB
Legends	Independent Free	Proprietary Club	Independent Free	CM 7 3GB
Pub	Independent Free	Pubs & Full On	Independent Free	CM 7 3JJ
Toby Carvery	Mitchells & Butlers	Pubs & Full On	Mitchells & Butlers	CM77 7AJ
Hawthorns	*Other Small Retail Groups	Residential	*Other Small Retail Groups	CM 7 1TD
Wildwood	Tasty	Restaurant	Tasty	CM77 8YH
Bills	Bills Restaurants	Pubs & Full On	Bills Restaurants	CM77 8YH
Braintree Cricket Club	Independent Free	Registered Club	Independent Free	CM 7 9HB
Mosaic	Independent Free	Restaurant	Independent Free	CM 7 1UG
Number 92	Independent Free	Pubs & Full On	Independent Free	CM 7 1JP



MAP OF AREA

© 2024 CACI Limited and all other applicable third party notices (CGA) can be found at www.caci.co.uk/copyrightnotices.pdf

Source: OS Open Data 2018







ACORN CATEGORY PROFILE - HOUSEHOLDS

© 2024 CACI Limited and all other applicable third party notices (Acorn) can be found at www.caci.co.uk/copyrightnotices.pd

Area: P04122_Nags Head Wine Bar, Braintree, CM7 3HG (1 Mile contour)

Base: Great |
Year: 2023

Acorn Cat	egory D	escription	Area Profile	% for Area	% for Base	Index 0	100	200
O	1	Affluent Achievers	741	5.5	22.1	25		
0	2	Rising Prosperity	940	6.9	10.2	68		
0	3	Comfortable Communities	4,812	35.4	26.5	134		
(4	Financially Stretched	3,402	25.0	23.7	106		
\bigcirc	5	Urban Adversity	3,564	26.2	17.2	153		
0	6	Not Private Households	131	1.0	0.3	280		
O	Graph	וֹ						









ACORN GROUP PROFILE - HOUSEHOLDS

© 2024 CACI Limited and all other applicable third party notices (Acorn) can be found at www.caci.co.uk/copyrightnotices.pdf

P04122_Nags Head Wine Bar, Braintree, CM7 3HG (1 Mile contour) Base: **Great Britain**

Year: 2023





Striving Families

4.1_M

7.8%

Struggling families on limited incomes in urban areas. These low income families typically live on traditional low-rise estates. Relatively high numbers of







ACORN TYPE PROFILE - HOUSEHOLDS

P04122_Nags Head Wine Bar, Braintree, CM7 3HG (1 Mile contour)

Base: Great Britain

2023 Year:



© 2024 CACI Limited and all other applicable third party notices (Acorn) can be found at www.caci.co.uk/copyrightnotices.pdf

corn Type Description		Area Profile	% for Area	% for Base	Index	0 100 2
Affluent Achievers						
1.A Lavish Lifestyles	1.A.1 Exclusive enclaves 1.A.2 Metropolitan money 1.A.3 Large house luxury	0 0 0	0.0 0.0 0.0	0.1 0.1 0.9	0 0 0	
1.B Executive Wealth	1.B.4 Asset rich families 1.B.5 Wealthy countryside commuters 1.B.6 Financially comfortable families 1.B.7 Affluent professionals 1.B.8 Prosperous suburban families 1.B.9 Well-off edge of towners	249 0 211 1 32 133	1.8 0.0 1.6 0.0 0.2 1.0	2.6 2.5 2.2 0.9 1.5 1.6	69 0 70 1 15 61	=
1.C Mature Money	1.C.10 Better-off villagers 1.C.11 Settled suburbia, older people 1.C.12 Retired and empty nesters 1.C.13 Upmarket downsizers	0 50 46 19	0.0 0.4 0.3 0.1	3.1 2.8 2.5 1.3	0 13 14 11	
Rising Prosperity 2.D City Sophisticates						
2.E Career Climbers	2.D.14 Townhouse cosmopolitans 2.D.15 Younger professionals in smaller flats 2.D.16 Metropolitan professionals 2.D.17 Socialising young renters	0 0 0 0	0.0 0.0 0.0 0.0	0.7 1.5 0.7 1.0	0 0 0	
Comfortable Communities	2.E.18 Career driven young families 2.E.19 First time buyers in small, modern homes 2.E.20 Mixed metropolitan areas	527 413 0	3.9 3.0 0.0	2.0 3.4 1.0	196 90 0	
3.F Countryside Communities	3.F.21 Farms and cottages 3.F.22 Older couples and families in rural areas 3.F.23 Owner occupiers in small towns and villages	0 0 21	0.0 0.0 0.2	1.5 1.0 3.2	0 0 5	
3.G Successful Suburbs	3.G.24 Comfortably-off families in modern housing 3.G.25 Larger family homes, multi-ethnic areas 3.G.26 Semi-professional families, owner occupied neighbourhoo	992 0 ods 180	7.3 0.0 1.3	2.7 0.8 2.4	271 0 55	
3.H Steady Neighbourhoods	3.H.27 Suburban semis, conventional attitudes 3.H.28 Owner occupied terraces, average income 3.H.29 Established suburbs, older families	898 222 1,013	6.6 1.6 7.5	3.5 1.6 2.3	191 102 319	
3.I Comfortable Seniors	3.I.30 Older people, neat and tidy neighbourhoods 3.I.31 Elderly singles in purpose-built accommodation	153 119	1.1 0.9	2.4 0.5	47 180	
3.J Starting Out	3.J.32 Educated families in terraces, young children 3.J.33 Smaller houses and starter homes	343 871	2.5 6.4	2.2 2.4	117 267	-
Financially Stretched	5.J.55 Silialiei Houses aliu stai tei Hollies	8/1	0.4	2.4	207	
4.K Student Life	4.K.34 Student flats and halls of residence 4.K.35 Term-time terraces 4.K.36 Educated young people in flats and tenements	0 0 3	0.0 0.0 0.0	0.3 0.2 1.9	0 0 1	
4.L Modest Means	4.L.37 Low cost flats in suburban areas 4.L.38 Semi-skilled workers in traditional neighbourhoods 4.L.39 Fading owner occupied terraces 4.L.40 High occupancy terraces, culturally diverse family areas	265 752 277 0	1.9 5.5 2.0 0.0	1.4 2.6 2.9 1.0	135 210 70 0	
4.M Striving Families	4.M.41 Labouring semi-rural estates 4.M.42 Struggling young families in post-war terraces 4.M.43 Families in right-to-buy estates 4.M.44 Post-war estates, limited means	110 330 539 10	0.8 2.4 4.0 0.1	1.6 1.6 2.0 2.2	51 148 195 3	_=
4.N Poorer Pensioners	4.N.45 Pensioners in social housing, semis and terraces 4.N.46 Elderly people in social rented flats 4.N.47 Low income older people in smaller semis 4.N.48 Pensioners and singles in social rented flats	62 97 739 218	0.5 0.7 5.4 1.6	0.8 1.0 2.2 1.7	58 69 243 94	==
Urban Adversity 5.0 Young Hardship						
5.P Struggling Estates	5.0.49 Young families in low cost private flats 5.0.50 Struggling younger people in mixed tenure 5.0.51 Young people in small, low cost terraces	1,283 814 105	9.4 6.0 0.8	2.2 1.8 2.3	432 333 34	
	5.P.52 Poorer families, many children, terraced housing 5.P.53 Low income terraces 5.P.54 Multi-ethnic, purpose-built estates 5.P.55 Deprived and ethnically diverse in flats 5.P.56 Low income large families in social rented semis	228 0 0 0 0 256	1.7 0.0 0.0 0.0 1.9	1.6 0.8 1.0 0.7 1.6	107 0 0 0 118	\equiv
5.Q Difficult Circumstances	5.Q.57 Social rented flats, families and single parents 5.Q.58 Singles and young families, some receiving benefits 5.Q.59 Deprived areas and high-rise flats	377 59 442	2.8 0.4 3.3	1.5 1.8 2.0	184 25 165	_=
Not Private Households 6.R Not Private Households						
	6.R.60 Active communal population 6.R.61 Inactive communal population 6.R.62 Business areas without resident population	52 79 0	0.4 0.6 0	0.1 0.3 0	644 204 0	
	Total households	13,590				

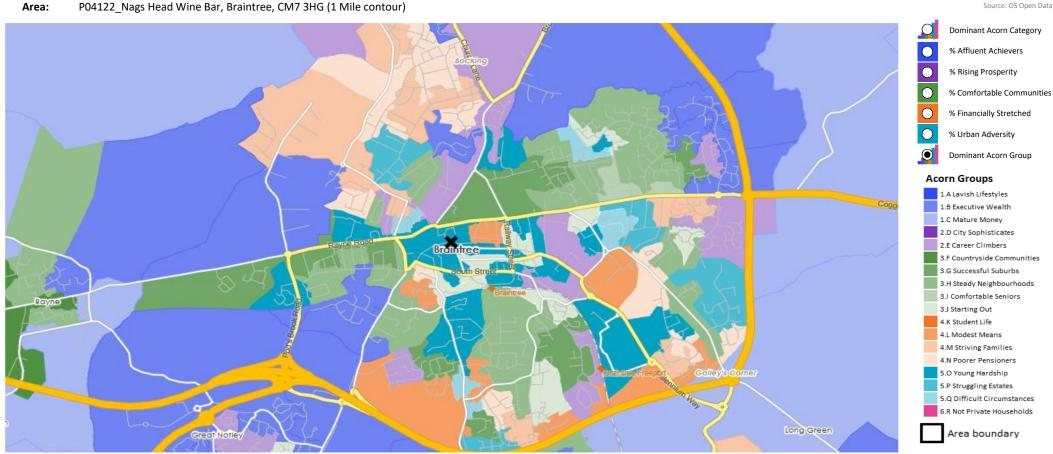




DOMINANT ACORN GROUP - HOUSEHOLDS

© 2024 CACI Limited and all other applicable third party notices (Acorn) can be found at www.caci.co.uk/copyrightnotices.pdf

Source: OS Open Data 2018

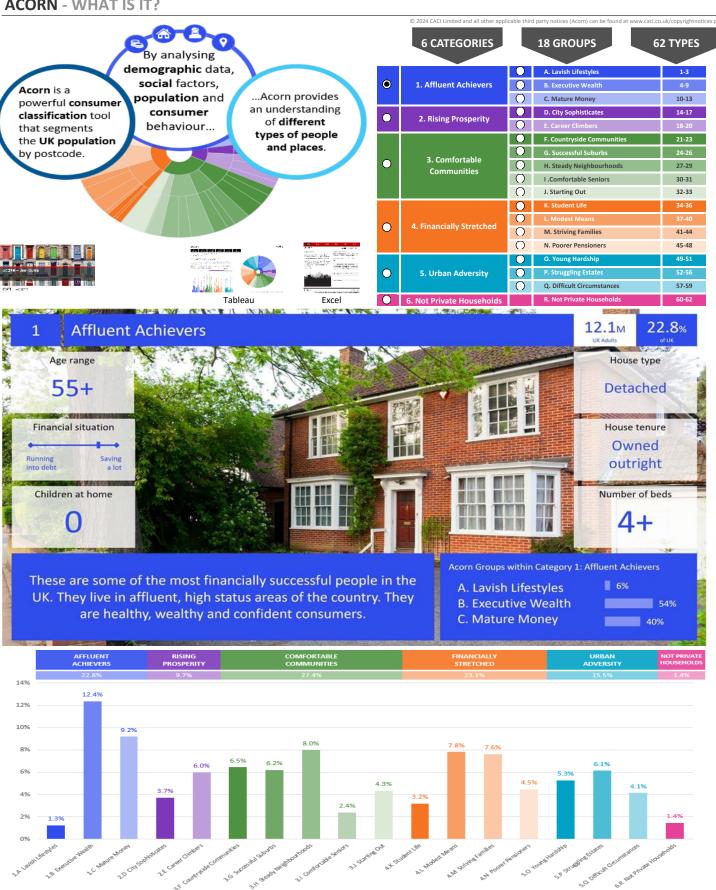








ACORN - WHAT IS IT?



United Kingdom



MAP OF AREA

© 2024 CACI Limited and all other applicable third party notices can be found at www.caci.co.uk/copyrightnotices.pdf

Source: OS Open Data 2018

Area: P04122_Nags Head Wine Bar, Braintree, CM7 3HG (1 Mile contour) Coggeshall Road Rayne Road South Street Long Green Great Noticy