

acorn

© 2021 CACI Limited and all other applicable third party notices (Acorn) can be found at www.caci.co.uk/copyrightnotices.pd

CATEGORY	GROUP	ТҮРЕ	МАР	WHAT IS ACORN?

ACORN CATEGORY PROFILE - HOUSEHOLDS

Area:	ATLT Woodman InnBB11 3EX (0.62 Mile conto	our)

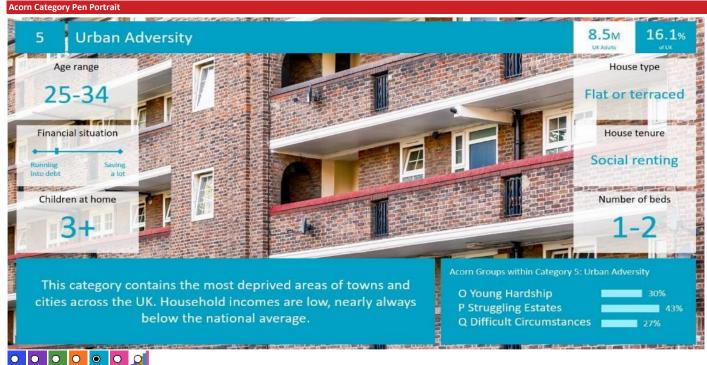
- Base: Great Britain
- Year: 2021

Acorn Cat	egory D	escription	Area Profile	% for Area	% for Base	Index 0	100	200
Õ	1	Affluent Achievers	153	4.2	22.0	19		
O	2	Rising Prosperity	0	0.0	10.1	0		
\bigcirc	3	Comfortable Communities	296	8.1	26.2	31		
0	4	Financially Stretched	1,074	29.4	23.7	124		
0	5	Urban Adversity	2,070	56.6	17.6	321		
0	6	Not Private Households	65	1.8	0.3	533		
O	Graph	'n						

3,658

Total households









acorn

© 2021 CACI Limited and all other applicable third party notices (Acorn) can be found at www.caci.co.uk/copyrightnotices.pdf

	CATEGORY	GROUP	ТҮРЕ	МАР	WHAT IS ACORN?
--	----------	-------	------	-----	----------------

ACORN GROUP PROFILE - HOUSEHOLDS

Area:	ATLT	Woodman	InnBB11	3EX (0.62	Mile contour)

- Base: Great Britain
- Year: 2021

1. Affluent Ac	hievers					
1.A La						
	vish Lifestyles	0	0.0	1.1	0	
1.B Ex	ecutive Wealth	57	1.6	11.2	14	
1.C M	ature Money	96	2.6	9.6	27	
2. Rising Pros	perity					
2.D Cit	y Sophisticates	0	0.0	4.0	0	
2.E Ca	reer Climbers	0	0.0	6.2	0	
3. Comfortabl	e Communities					
3.F Co	untryside Communities	1	0.0	5.7	0	
3.G Su	ccessful Suburbs	256	7.0	5.9	119	
3.H Ste	eady Neighbourhoods	2	0.1	7.4	1	
3.I Co	mfortable Seniors	0	0.0	2.9	0	
3.J Sta	arting Out	37	1.0	4.3	23	
4. Financially	Stretched					
4.K St	udent Life	4	0.1	2.4	5	
4.L M	odest Means	534	14.6	7.9	184	
4.M St	riving Families	269	7.4	7.5	97	
4.N Po	orer Pensioners	267	7.3	5.9	124	
5. Urban Adve	rsity					
5.0 Ya	ung Hardship	1,793	49.0	6.1	797	
5.P St	ruggling Estates	40	1.1	6.1	18	
5.Q Di	fficult Circumstances	237	6.5	5.3	121	
6. Not Private	Households					
6.R No	ot Private Households	65	1.8	0.3	533	

Acorn Group Pen Portrait

5

O Young Hardship

People with a modest lifestyle who may be struggling in the economic climate. Younger people are more prevalent in these streets. Some might be first time buyers and it is usual for mortgages to have many years left to run.



5.2%

2.7M



acorn

CATEGORY	GROUP	ТҮРЕ	МАР	WHAT	S ACORN?	
ACORN TYPE PRO	FILE - HOUSEHOLDS					
Area: ATLT_Woodman InnBB Base: Great Britain Year: 2021	1 3EX (0.62 Mile contour)	© 2021 CACI Limited at	nd all other applicable third party no	tices (Acorn) can be found at ww Sort b	0	
Acorn Type Description		Area Profile	% for Area % for Base	Index 0	100 200	
1. Affluent Achievers						
1.A Lavish Lifestyles 1.B Executive Wealth	1.A.1Exclusive enclaves1.A.2Metropolitan money1.A.3Large house luxury	0 0 0	0.0 0.1 0.0 0.2 0.0 0.9	0 0 0		
T.B EXECUTIVE WEATER	1.B.4 Asset rich families 1.B.5 Wealthy countryside commuters 1.B.6 Financially comfortable families 1.B.7 Affluent professionals 1.B.8 Prosperous suburban families 1.B.9 Well-off edge of towners	27 0 5 0 0 25	0.7 2.6 0.0 2.4 0.1 2.2 0.0 0.9 0.0 1.5 0.7 1.6	28 0 6 0 0 42		
1.C Mature Money	1.C.10 Better-off vilagers 1.C.11 Settled suburbia, older people 1.C.12 Retired and empty nesters	24 72 0	0.7 3.0 2.0 2.9 0.0 2.5	22 69 0	-	
2. Rising Prosperity 2.D City Sophisticates	1.C.13 Upmarket downsizers	0	0.0 1.3	0		
2.D City Sophisticates	2.D.14 Townhouse cosmopolitans 2.D.15 Younger professionals in smaller flats 2.D.16 Metropolitan professionals 2.D.17 Socialising young renters	0 0 0 0	0.0 0.7 0.0 1.5 0.0 0.8 0.0 1.0	0 0 0		
2.E Career Climbers	2.E.18 Career driven young families 2.E.19 First time buyers in small, modern homes 2.E.20 Mixed metropolitan areas	0 0 0	0.0 1.9 0.0 3.3 0.0 1.0	0 0 0	_	
3. Comfortable Communities 3.F Countryside Communities						
3.G Successful Suburbs	 3.F.21 Farms and cottages 3.F.22 Older couples and families in rural areas 3.F.23 Owner occupiers in small towns and village 		0.01.50.01.10.03.2	0 3 0		
3.H Steady Neighbourhoods	 3.G.24 Comfortably-off families in modern housing 3.G.25 Larger family homes, multi-ethnic areas 3.G.26 Semi-professional families, owner occupied 	I neighbourhoods 0 194	1.72.60.00.85.32.4	64 0 219		
3.1 Comfortable Seniors	3.H.27 Suburban semis, conventional attitudes 3.H.28 Owner occupied terraces, average income 3.H.29 Established suburbs, older families	0 0 2	0.0 3.4 0.0 1.6 0.1 2.3	0 0 2	=	
3.J Starting Out	3.1.30 Older people, neat and tidy neighbourhood 3.1.31 Elderly singles in purpose-built accommoda 3.1.32 Educated families in terraces, young childre	tion 0 en 0	0.0 2.4 0.0 0.5 0.0 2.1	0	_	
4. Financially Stretched	3.J.33 Smaller houses and starter homes	37	1.0 2.3	45		
4.K Student Life 4.L Modest Means	4.K.34Student flats and halls of residence4.K.35Term-time terraces4.K.36Educated young people in flats and teneme	4 0 0	0.1 0.4 0.0 0.3 0.0 1.7	30 0 0	=	
4.L WOUEST WEATS	4.L.37 Low cost flats in suburban areas 4.L.38 Semi-skilled workers in traditional neighbor 4.L.39 Fading owner occupied terraces 4.L.40 High occupancy terraces, culturally diverse	422	0.0 1.4 3.1 2.6 11.5 2.9 0.0 1.0	0 117 401 0		
4.M Striving Families	4.M.41 Labouring semi-rural estates 4.M.42 Struggling young families in post-war terrac 4.M.43 Families in right-to-buy estates	26	0.0 1.6 5.7 1.7 0.7 2.1	0 340 34		
4.N Poorer Pensioners	4.M.44 Post-war estates, limited means 4.N.45 Pensioners in social housing, semis and terr 4.N.46 Elderly people in social rented flats 4.N.47 Low income older people in smaller semis	160 61	1.0 2.2 0.7 0.8 4.4 1.1 1.7 2.3	43 91 403 73		
5. Urban Adversity 5.0 Young Hardship	4.N.48 Pensioners and singles in social rented flats	20	0.5 1.8	31		
5.P Struggling Estates	5.0.49Young families in low cost private flats5.0.50Struggling younger people in mixed tenure5.0.51Young people in small, low cost terraces	0 52 1,741	0.02.11.41.747.62.3	0 81 2,112		
	5.P.52 Poorer families, many children, terraced ho 5.P.53 Low income terraces 5.P.54 Multi-ethnic, purpose-built estates 5.P.55 Deprived and ethnically diverse in flats 5.P.56 Low income large families in social rented s	0 0 0	1.1 1.6 0.0 0.9 0.0 1.2 0.0 0.8 0.0 1.6	66 0 0 0 2		
5.Q Difficult Circumstances	5.0.57 Social rented flats, families and single parer 5.0.58 Singles and young families, some receiving 5.0.59 Deprived areas and high-rise flats	nts O	0.0 1.5 1.2 1.8 5.3 2.0	0 66 261		
6. Not Private Households 6.R Not Private Households	6.R.60 Active communal population6.R.61 Inactive communal population6.R.62 Business areas without resident population	0 65 0	0.0 0.1 1.8 0.3 0 0	0 646 0		
	Total households	3,658	5 0	• —		





DOMINANT ACORN GROUP - HOUSEHOLDS

Area: ATLT_Woodman InnBB11 3EX (0.62 Mile contour)

© 2021 CACI Limited and all other applicable third party notices (Acorn) can be found at www.caci.co.uk/copyrightnotices.pdf

Source: OS Open Data 2018

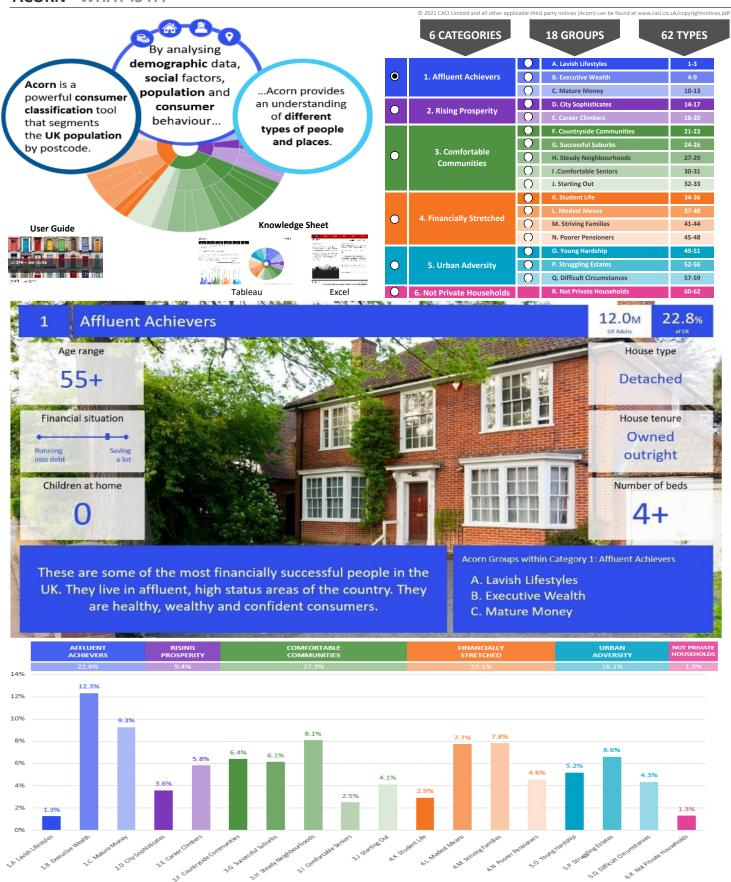


CACI

acorn

CATEGORY GROUP TYPE MAP WHAT IS ACORN?	CATEGORY	GROUP	ТҮРЕ	МАР	WHAT IS ACORN?
--	----------	-------	------	-----	----------------

ACORN - WHAT IS IT?



Powered by InSite

Page 5 of 7 12/12/2021

United Kingdom



CGA LICENCED PREMISES

© 2021 CACI Limited and all other applicable third party notices (CGA) can be found at www.caci.co.uk/copyrightnotices.pdf

Area: ATLT_Woodman InnBB11 3EX (0.62 Mile con Base: Great Britain

Year: 2021

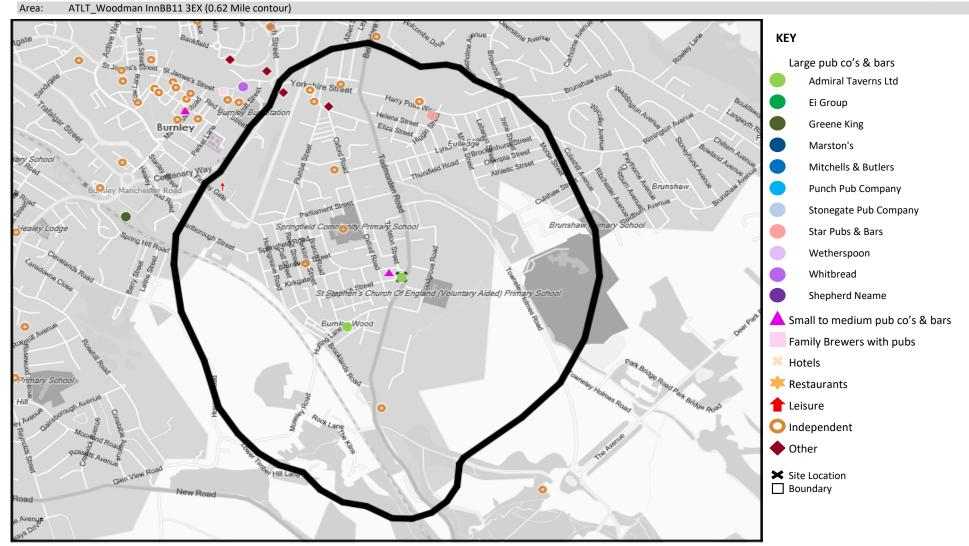
Licence Type	Profile	Per 1000 Pop (Area)	Per 1000 Pop (Base)	Index	0	100	200
Pubs & Full On	10	132.3	84.9	156			
Proprietary Club	2	26.5	8.1	325			
Registered Club	8	105.8	29.9	354			
Restaurant	0	0.0	34.6	0			
Residential	0	0.0	3.5	0			

Name	Description	License Type	Owner Name	Postcode
Clarets Foundation Lounge	Independent Free	Registered Club	Independent Free	BB10 4BX
Burnley Football & Athletic Co	Independent Free	Registered Club	Independent Free	BB10 4BX
Park View	Star Pubs & Bars	Pubs & Full On	Star Pubs & Bars	BB10 4DZ
Mfa Bowl	MFA Bowl Ltd	Proprietary Club	MFA Bowl Ltd	BB11 2HE
Burnley Miners Working Mens Club 8	& In Independent Free	Registered Club	Independent Free	BB11 3AA
Burnley League Social Club	Independent Free	Registered Club	Independent Free	BB11 3AJ
Oxford	*Other Small Retail Groups	Pubs & Full On	*Other Small Retail Groups	BB11 3BD
Royal Dyche	Independent Free	Pubs & Full On	Independent Free	BB11 3BW
Turf Hotel	Independent Free	Pubs & Full On	Independent Free	BB11 3BW
Knights Of St Columba 110 Club	Independent Free	Registered Club	Independent Free	BB11 3BY
Towneley Golf Club	Independent Free	Registered Club	Independent Free	BB11 3ED
Woodman	Admiral Taverns Ltd	Pubs & Full On	Admiral Taverns Ltd	BB11 3EX
Rifle Volunteer Inn	Trust Inns Limited	Pubs & Full On	Trust Inns Limited	BB11 3HH
Britannia Inn	Independent Free	Pubs & Full On	Independent Free	BB11 3HP
Burnley Wood Conservative Club	Independent Free	Registered Club	Independent Free	BB11 3LT
Royal Butterfly	Admiral Taverns Ltd	Pubs & Full On	Admiral Taverns Ltd	BB11 3QH
Gala Bingo	Gala Group	Proprietary Club	Gala Group	BB11 2EJ
Reel Cinema	Reel Cinemas Ltd	Pubs & Full On	Reel Cinemas Ltd	BB11 2EJ
Hargreaves Bar	Independent Free	Registered Club	Independent Free	BB10 4BX
Vintage Claret	Independent Free	Pubs & Full On	Independent Free	BB11 3BW





MAP OF AREA



© 2021 CACI Limited and all other applicable third party notices (CGA) can be found at www.caci.co.uk/copyrightnotices.pdf Source: OS Open Data 2018

Powered by InSite www.caci.co.uk