

# **CGA LICENCED PREMISES**

© 2021 CACI Limited and all other applicable third party notices (CGA) can be found at www.caci.co.uk/copyrightnotices.pdf

Area: ATLT\_Honest BoyNE37 1LL (1 Mile contour)
Base: Great Britain

Year: 2021

Licence Type	Profile	Per 1000 Pop (Area)	Per 1000 Pop (Base)	Index	0	100	200
Pubs & Full On	4	41.3	84.9	49			
Proprietary Club	2	20.6	8.1	254			
Registered Club	2	20.6	29.9	69			
Restaurant	2	20.6	34.6	60			
Residential	0	0.0	3.5	0			

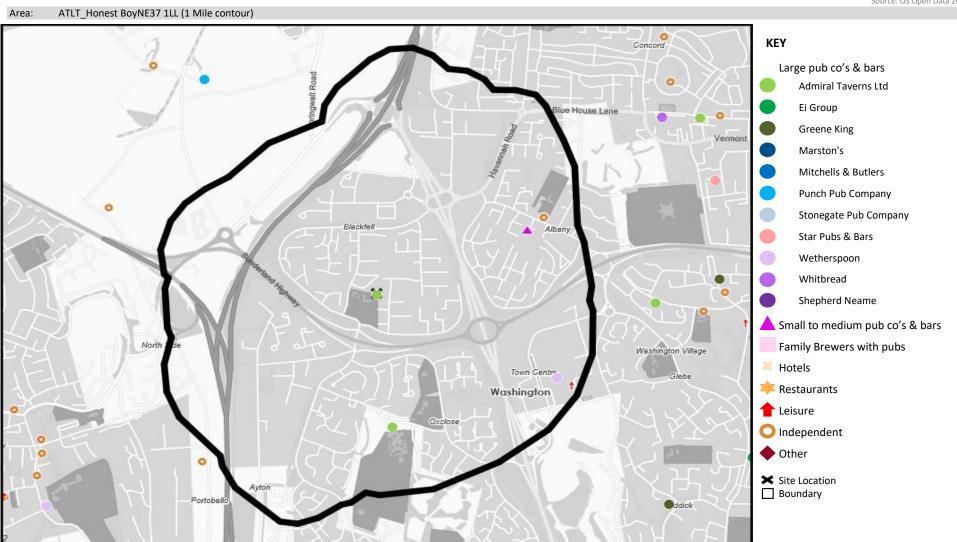
Name	Description	License Type	Owner Name	Postcode
Honest Boy	Admiral Taverns Ltd	Pubs & Full On	Admiral Taverns Ltd	NE37 1LL
White House Social Club	Independent Free	Registered Club	Independent Free	NE37 1LL
Wheelhouse	Camerons	Pubs & Full On	Camerons	NE37 1UB
Ox & Plough	Admiral Taverns Ltd	Pubs & Full On	Admiral Taverns Ltd	NE38 OLZ
Oasis	Stonegate Pub Company	Pubs & Full On	Stonegate Pub Company	NE38 7SA
Multi Purpose Centre	Independent Free	Registered Club	Independent Free	NE38 OLZ
Buzz Bingo	Gala Group	Proprietary Club	Gala Group	NE38 7SB
Amf Bowling	Original Bowling Company	Proprietary Club	Original Bowling Company	NE38 7RZ
Kylin Oriental	Independent Free	Restaurant	Independent Free	NE37 1BH
Stella Restaurant	Independent Free	Restaurant	Independent Free	NE37 1BH



## **MAP OF AREA**

© 2021 CACI Limited and all other applicable third party notices (CGA) can be found at www.caci.co.uk/copyrightnotices.pdf

Source: OS Open Data 2018





acorn

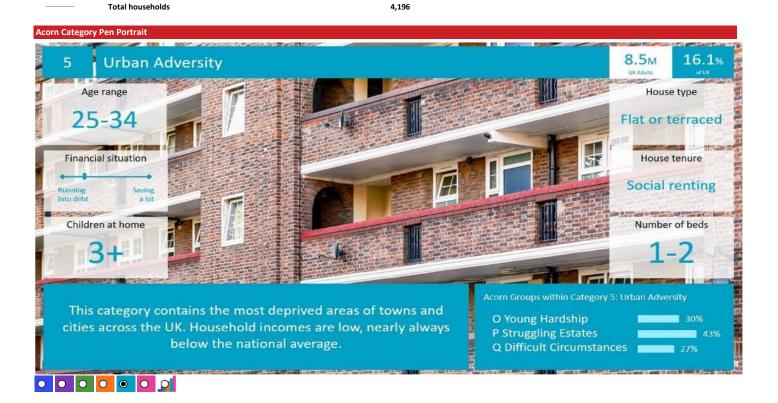
**CATEGORY GROUP** TYPE MAP WHAT IS ACORN?

#### **ACORN CATEGORY PROFILE - HOUSEHOLDS**

ATLT\_Honest BoyNE37 1LL (1 Mile contour) Area: Great Britain

Base: 2021 Year:

Acorn Cat	egory D	escription	Area Profile	% for Area	% for Base	Index 0	100	200
0	1	Affluent Achievers	261	6.2	22.0	28		
<b>(</b> )	2	Rising Prosperity	0	0.0	10.1	0		
	3	Comfortable Communities	1,117	26.6	26.2	102		
0	4	Financially Stretched	540	12.9	23.7	54		
<b>(</b>	5	Urban Adversity	2,278	54.3	17.6	308		
0	6	Not Private Households	0	0.0	0.3	0		
O	Grapi	h						









#### **ACORN GROUP PROFILE - HOUSEHOLDS**

© 2021 CACI Limited and all other applicable third party notices (Acorn) can be found at www.caci.co.uk/copyrightnotices.pdf

Area: ATLT\_Honest BoyNE37 1LL (1 Mile contour)

Base: Great Britain

Year: 2021

Group De	scription	Area Profile	% for Area	% for Base	Index 0	100	
1. Afflue	nt Achievers						
1.A	Lavish Lifestyles	0	0.0	1.1	0		
1.B	Executive Wealth	79	1.9	11.2	17		
1.C	Mature Money	182	4.3	9.6	45		
2. Rising	Prosperity						
2.D	City Sophisticates	0	0.0	4.0	0		
2.E	Career Climbers	0	0.0	6.2	0		
3. Comfo	rtable Communities						
3.F	Countryside Communities	33	0.8	5.7	14		
3.G	Successful Suburbs	101	2.4	5.9	41		
3.H	Steady Neighbourhoods	478	11.4	7.4	155		
3.1	Comfortable Seniors	17	0.4	2.9	14		
3.J	Starting Out	488	11.6	4.3	268		
4. Financ	ially Stretched						
4.K	Student Life	0	0.0	2.4	0		
4.L	Modest Means	314	7.5	7.9	95		
4.M	Striving Families	75	1.8	7.5	24		
4.N	Poorer Pensioners	151	3.6	5.9	61		
5. Urban	Adversity						
5.0	Young Hardship	155	3.7	6.1	60		
5.P	Struggling Estates	1,362	32.5	6.1	531		
5.Q	Difficult Circumstances	761	18.1	5.3	339		
6. Not Pr	ivate Households						
6.R	Not Private Households	0	0.0	0.3	0		








## **ACORN TYPE PROFILE - HOUSEHOLDS**

Area: ATLT\_Honest BoyNE37 1LL (1 Mile contour)

Base: Great Britain

Year: 2021







							Pofile %
corn Type Description			Area Profile	% for Area	% for Base	Index	0 100
Affluent Achievers  1.A Lavish Lifestyles							
1.B Executive Wealth	1.A.2 N	xclusive enclaves Aetropolitan money arge house luxury	0 0 0	0.0 0.0 0.0	0.1 0.2 0.9	0 0 0	
	1.B.5 V 1.B.6 F 1.B.7 A 1.B.8 P	sset rich families Vealthy countryside commuters inancially comfortable families iffluent professionals trosperous suburban families Vell-off edge of towners	0 0 79 0 0	0.0 0.0 1.9 0.0 0.0	2.6 2.4 2.2 0.9 1.5 1.6	0 0 86 0 0	
1.C Mature Money	1.C.11 S 1.C.12 R	ietter-off villagers ettled suburbia, older people letired and empty nesters Ipmarket downsizers	0 182 0 0	0.0 4.3 0.0 0.0	3.0 2.9 2.5 1.3	0 <b>152</b> 0 0	_
Rising Prosperity 2.D City Sophisticates							
	2.D.15 Y 2.D.16 N	ownhouse cosmopolitans ounger professionals in smaller flats Aetropolitan professionals ocialising young renters	0 0 0 0	0.0 0.0 0.0 0.0	0.7 1.5 0.8 1.0	0 0 0	
2.E Career Climbers	2.E.19 F	areer driven young families irst time buyers in small, modern homes Aixed metropolitan areas	0 0 0	0.0 0.0 0.0	1.9 3.3 1.0	0 0 0	
Comfortable Communities 3.F Countryside Communities							
3.G Successful Suburbs	3.F.22 C	arms and cottages Ilder couples and families in rural areas Iwner occupiers in small towns and villages	0 0 33	0.0 0.0 0.8	1.5 1.1 3.2	0 0 25	
	3.G.25 L	omfortably-off families in modern housing arger family homes, multi-ethnic areas emi-professional families, owner occupied neighbourhoods	92 0 9	2.2 0.0 0.2	2.6 0.8 2.4	83 0 9	=
3.H Steady Neighbourhoods	3.H.28 C	uburban semis, conventional attitudes Jwner occupied terraces, average income stablished suburbs, older families	312 0 166	7.4 0.0 4.0	3.4 1.6 2.3	<b>216</b> 0 <b>170</b>	_=
3.I Comfortable Seniors		Older people, neat and tidy neighbourhoods Iderly singles in purpose-built accommodation	17 0	0.4 0.0	2.4 0.5	17 0	
3.J Starting Out		ducated families in terraces, young children maller houses and starter homes	0 488	0.0 11.6	2.1 2.3	0 <b>517</b>	
Financially Stretched 4.K Student Life							
4.L Modest Means	4.K.35 T	tudent flats and halls of residence erm-time terraces ducated young people in flats and tenements	0 0 0	0.0 0.0 0.0	0.4 0.3 1.7	0 0 0	
	4.L.38 S 4.L.39 F	ow cost flats in suburban areas emi-skilled workers in traditional neighbourhoods ading owner occupied terraces ligh occupancy terraces, culturally diverse family areas	155 114 45 0	3.7 2.7 1.1 0.0	1.4 2.6 2.9 1.0	<b>262 103</b> 37 0	
4.M Striving Families	4.M.42 S 4.M.43 F	abouring semi-rural estates truggling young families in post-war terraces amilies in right-to-buy estates 'ost-war estates, limited means	0 32 16 27	0.0 0.8 0.4 0.6	1.6 1.7 2.1 2.2	0 46 18 29	
4.N Poorer Pensioners	4.N.46 E 4.N.47 L	rensioners in social housing, semis and terraces Iderly people in social rented flats ow income older people in smaller semis ensioners and singles in social rented flats	151 0 0 0	3.6 0.0 0.0 0.0	0.8 1.1 2.3 1.8	<b>459</b> 0 0 0	
Urban Adversity 5.0 Young Hardship							
	5.O.50 S	oung families in low cost private flats truggling younger people in mixed tenure oung people in small, low cost terraces	94 61 0	2.2 1.5 0.0	2.1 1.7 2.3	<b>104</b> 83 0	
5.P Struggling Estates	5.P.53 L 5.P.54 N 5.P.55 D	oorer families, many children, terraced housing ow income terraces Aulti-ethnic, purpose-built estates beprived and ethnically diverse in flats ow income large families in social rented semis	1,254 0 0 0 108	29.9 0.0 0.0 0.0 2.6	1.6 0.9 1.2 0.8 1.6	1,840 0 0 0 156	
5.Q Difficult Circumstances	5.Q.58 S	ocial rented flats, families and single parents ingles and young families, some receiving benefits Deprived areas and high-rise flats	284 289 188	6.8 6.9 4.5	1.5 1.8 2.0	446 384 220	
Not Private Households 6.R Not Private Households	<u> </u>						
	6.R.61 Ir	nctive communal population nactive communal population usiness areas without resident population	0 0 0	0.0 0.0 0	0.1 0.3 0	0 0 0	
	т	otal households	4,196				





## **DOMINANT ACORN GROUP - HOUSEHOLDS**

© 2021 CACI Limited and all other applicable third party notices (Acorn) can be found at www.caci.co.uk/copyrightnotices.pdf

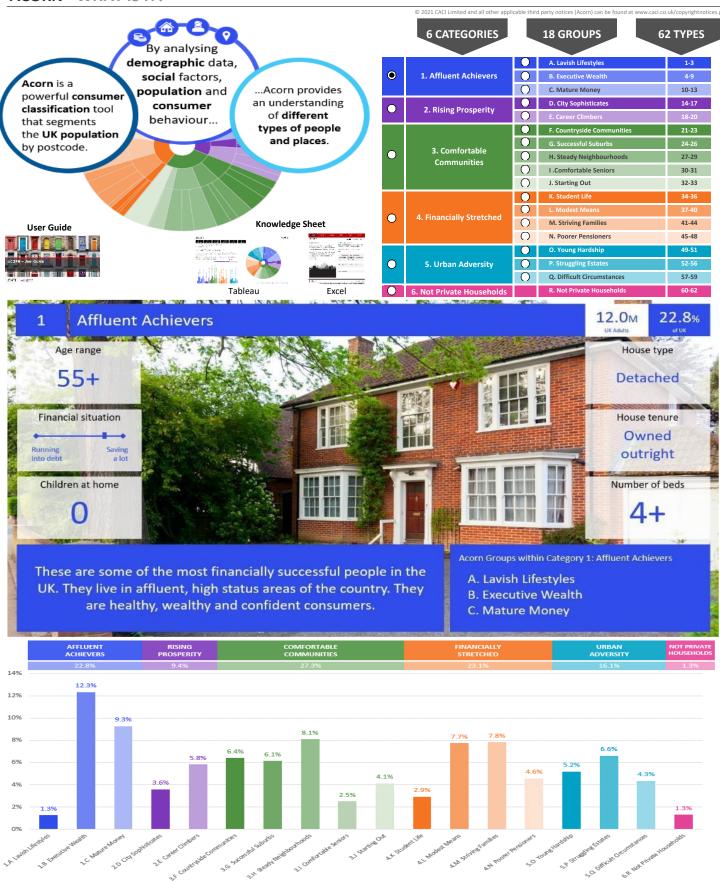
ATLT\_Honest BoyNE37 1LL (1 Mile contour) Source: OS Open Data 2018 Area: Dominant Acorn Category 0 % Affluent Achievers 0 % Rising Prosperity Low Eighton % Comfortable Communities 0 % Financially Stretched 0 % Urban Adversity Dominant Acorn Group **Acorn Groups** 1.A Lavish Lifestyles 1.B Executive Wealth 1.C Mature Money 2.D City Sophisticates 2.E Career Climbers 3.F Countryside Communities 3.G Successful Suburbs 3.H Steady Neighbourhoods 3.I Comfortable Seniors 3.J Starting Out 4.K Student Life Washington 4.L Modest Means 4.M Striving Families 4.N Poorer Pensioners 5.0 Young Hardship 5.P Struggling Estates 5.Q Difficult Circumstances 6.R Not Private Households Area boundary







#### **ACORN - WHAT IS IT?**



United Kingdom