

CGA LICENCED PREMISES

© 2021 CACI Limited and all other applicable third party notices (CGA) can be found at www.caci.co.uk/copyrightnotices.pdf

Area: ATLT_EagleSN6 8TF (15 min contour)
Base: Great Britain

Year: 2021

Licence Type	Profile	Per 1000 Pop (Area)	Per 1000 Pop (Base)	Index	0	100	200
Pubs & Full On	36	95.2	84.9	112			
Proprietary Club	2	5.3	8.1	65			
Registered Club	12	31.7	29.9	106			
Restaurant	7	18.5	34.6	53			
Residential	0	0.0	3.5	0			

Name	Description	License Type	Owner Name	Postcode
Prince Of Wales	Wadworth & Co Limited	Pubs & Full On	Wadworth & Co Limited	SN 6 8AF
Swan Hotel	Independent Free	Pubs & Full On	Independent Free	OX18 2SX
Goldfinger Tavern	Greene King	Pubs & Full On	Greene King	SN 6 7DN
Eagle	Admiral Taverns Ltd	Pubs & Full On	Admiral Taverns Ltd	SN 6 8TF
Eagle Tavern	Independent Free	Pubs & Full On	Independent Free	SN 7 7LW
White Hart	Arkells	Pubs & Full On	Arkells	SN 3 4JD
Rat Trap	Arkells	Pubs & Full On	Arkells	SN 3 4TF
Carriers Arms	*Other Small Retail Groups	Pubs & Full On	*Other Small Retail Groups	SN 3 4SE
Carpenters Arms	Arkells	Pubs & Full On	Arkells	SN 3 4ST
Highworth Bowls Club	Independent Free	Registered Club	Independent Free	SN 6 7SJ
Globe	Stonegate Pub Company	Pubs & Full On	Stonegate Pub Company	SN 6 7AA
Kebria Tandoori	Independent Free	Restaurant	Independent Free	SN 6 7AG
Saracens Head Hotel	Arkells	Pubs & Full On	Arkells	SN 6 7AG
King & Queen Inn	Stonegate Pub Company	Pubs & Full On	Stonegate Pub Company	SN 6 7AG
Ciao Eatalia	Independent Free	Restaurant	Independent Free	SN 6 7AH
Highworth Pavilion Sports Club	Independent Free	Registered Club	Independent Free	SN 6 7DD
Plough Inn	Arkells	Pubs & Full On	Arkells	SN 6 7HF
Highworth	Independent Free	Pubs & Full On	Independent Free	SN 6 7HJ
Freke Arms	Arkells	Pubs & Full On	Arkells	SN 6 7RN
Barrington Arms	Independent Free	Pubs & Full On	Independent Free	SN 6 8AN
Crown	Independent Free	Pubs & Full On	Independent Free	SN 6 8AN
Gulshan Brasserie	Independent Free	Restaurant	Independent Free	SN 6 8AW
Shrivenham Bowls Club	Independent Free	Registered Club	Independent Free	SN 6 8AX
Bourton Working Mens Club	Independent Free	Registered Club	Independent Free	SN 6 8HZ
Rose & Crown	Barkby Group Plc	Pubs & Full On	Arkells	SN 6 8NA
Horse & Jockey	Greene King	Pubs & Full On	Greene King	SN 7 8NN
Fox & Hounds	Unknown	Pubs & Full On	Unknown	SN 7 7RP
Sudbury House Hotel & Conf Centre	Independent Free	Pubs & Full On	Independent Free	SN 7 8AA
Folly	Independent Free	Pubs & Full On	Independent Free	SN 7 7AA
Wheatsheaf	Greene King	Pubs & Full On	Greene King	SN 7 7AE
Viceroy	Independent Free	Restaurant	Independent Free	SN 7 7AG
Swan & Faringdon Brewery	Independent Free	Pubs & Full On	Independent Free	SN 7 7BP
King & Queen	Independent Free	Pubs & Full On	Independent Free	SN 7 7TL
Red Lion	Star Pubs & Bars	Pubs & Full On	Star Pubs & Bars	SN 7 7HG
Bell Hotel	Wadworth & Co Limited	Pubs & Full On	Wadworth & Co Limited	SN 7 7HP
Old Crown Hotel	Dominion Hospitality	Pubs & Full On	Dominion Hospitality	SN 7 7HU
Faringdon Bowling Club	Independent Free	Registered Club	Independent Free	SN 7 7JN
White Horse	Arkells	Pubs & Full On	Arkells	SN 7 7QL
Lamb At Buckland	Independent Free	Pubs & Full On	Independent Free	SN 7 8QN
Highworth Town Football Club	Independent Free	Registered Club	Independent Free	SN 6 7DT
Radnor Arms	Independent Free	Pubs & Full On	Independent Free	SN 6 7PR
Blowing Stone	Independent Free	Pubs & Full On	Independent Free	OX12 9QL
Rose & Crown	*Other Small Retail Groups	Pubs & Full On	*Other Small Retail Groups	SN 6 7DB
Shrivenham Park Golf Course	Independent Free	Registered Club	Independent Free	SN 6 8EX
Wrag Barn Golf & Country Club	Independent Free	Proprietary Club	Independent Free	SN 6 7QQ
Royal Oak	Arkells	Pubs & Full On	Arkells	SN 6 8PP
Saffron Restaurant	Independent Free	Restaurant	Independent Free	SN 7 7HA
Faringdon Town Football Club	Independent Free	Registered Club	Independent Free	SN 7 7DP
Stanton House Hotel	Independent Free	Pubs & Full On	Independent Free	SN 6 7SD
Royal Military College	Independent Free	Registered Club	Independent Free	SN 6 8LA
Stanford Vale Football Club	Independent Free	Registered Club	Independent Free	SN 7 8HX
College Farm	Marston's	Pubs & Full On	Marston's	SN 6 8TQ
Sadlers	Independent Free	Restaurant	Independent Free	SN 7 7HU



CGA LICENCED PREMISES

© 2021 CACI Limited and all other applicable third party notices (CGA) can be found at www.caci.co.uk/copyrightnotices.pdf

ATLT_EagleSN6 8TF (15 min contour) Area: Great Britain 2021 Base:

Year:

Licence Type	Profile	Per 1000 Pop (Area)	Per 1000 Pop (Base)	Index	0	100	200
Pubs & Full On	36	95.2	84.9	112			
Proprietary Club	2	5.3	8.1	65			
Registered Club	12	31.7	29.9	106			
Restaurant	7	18.5	34.6	53			
Residential	0	0.0	3.5	0			

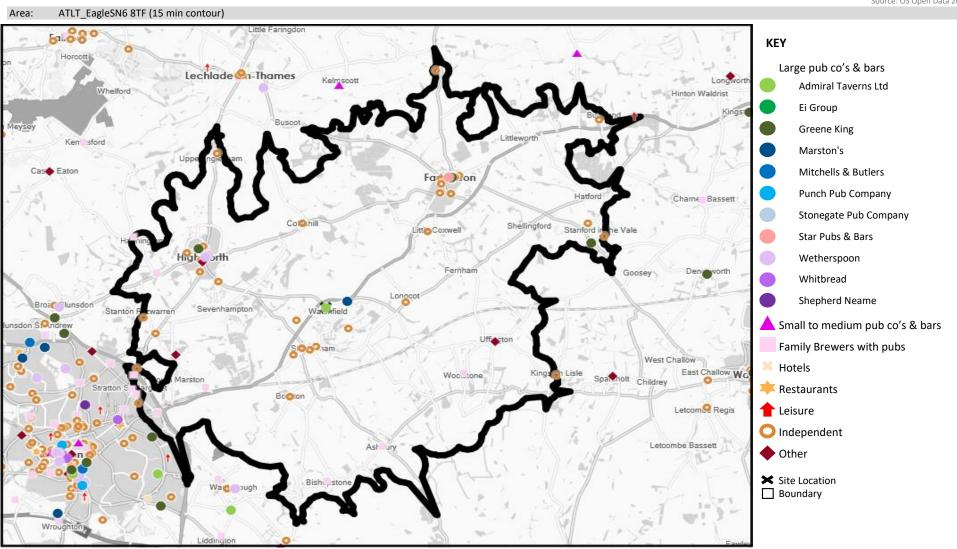
Name	Description	License Type	Owner Name	Postcode
Laschicas	Independent Free	Restaurant	Independent Free	SN 7 7HU
Swindon Supermarine Fc	Independent Free	Registered Club	Independent Free	SN 3 4SY
Inglesham Polo Centre Riding School	Independent Free	Proprietary Club	Independent Free	SN 6 7QZ
Shrivenham Fc	Independent Free	Registered Club	Independent Free	SN 6 8BN



MAP OF AREA

© 2021 CACI Limited and all other applicable third party notices (CGA) can be found at www.caci.co.uk/copyrightnotices.pdf

Source: OS Open Data 2018







ACORN CATEGORY PROFILE - HOUSEHOLDS

© 2021 CACI Limited and all other applicable third party notices (Acorn) can be found at www.caci.co.uk/copyrightnotices.p

Area: ATLT_EagleSN6 8TF (15 min contour)

Base: Great Britain

Year: 2021

Acorn Cat	egory D	escription	Area Profile	% for Area	% for Base	Index 0	100	200
(1	Affluent Achievers	5,899	37.5	22.0	171		
	2	Rising Prosperity	1,024	6.5	10.1	64		
	3	Comfortable Communities	4,979	31.7	26.2	121		
0	4	Financially Stretched	2,902	18.5	23.7	78		
Ō	5	Urban Adversity	820	5.2	17.6	30		
0	6	Not Private Households	97	0.6	0.3	185		
	Grapl	h						









ACORN GROUP PROFILE - HOUSEHOLDS

© 2021 CACI Limited and all other applicable third party notices (Acorn) can be found at www.caci.co.uk/copyrightnotices.pdf

Area: ATLT_EagleSN6 8TF (15 min contour)

Base: Great Britain

Year: 2021



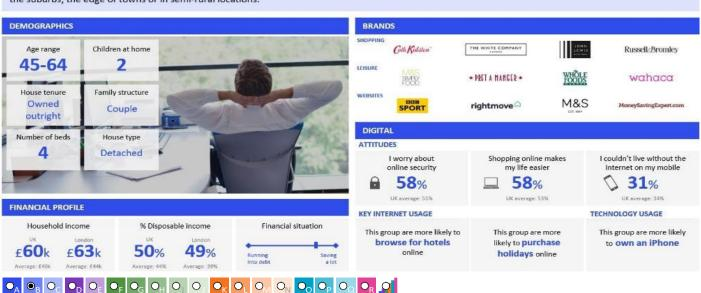


B Executive Wealth

6.5M

12.3%

High income people, successfully combining jobs and families. These are wealthy families living in larger detached or semi-detached properties either in the suburbs, the edge of towns or in semi-rural locations.









ACORN TYPE PROFILE - HOUSEHOLDS

Area: ATLT_EagleSN6 8TF (15 min contour)

© 2021 CACI Limited and all other applicable third party notices (Acorn) can be found at www.caci.co.uk/copyrightnotices.pdf

Base: Great Britain Year: 2021



orn Type Description			Area Profile	% for Area	% for Base	Index	0 100
Affluent Achievers			Area Frome	70 TOT ATCU	70 TOT BUSE	mack	0 100
.A Lavish Lifestyles	1.A.1 1.A.2 1.A.3	Exclusive enclaves Metropolitan money Large house luxury	2 0 7	0.0 0.0 0.0	0.1 0.2 0.9	15 0 5	
.B Executive Wealth	1.B.4 1.B.5 1.B.6 1.B.7 1.B.8 1.B.9	Asset rich families Wealthy countryside commuters Financially comfortable families Affluent professionals Prosperous suburban families Well-off edge of towners	764 1,510 401 0 117 597	4.9 9.6 2.6 0.0 0.7 3.8	2.6 2.4 2.2 0.9 1.5 1.6	186 399 116 0 49 235	-5
.C Mature Money	1.C.12	Better-off villagers Settled suburbia, older people Retired and empty nesters Upmarket downsizers	2,168 61 175 97	13.8 0.4 1.1 0.6	3.0 2.9 2.5 1.3	462 14 45 47	=
Rising Prosperity D City Sophisticates							
	2.D.15 2.D.16	Townhouse cosmopolitans Younger professionals in smaller flats Metropolitan professionals Socialising young renters	0 0 0 0	0.0 0.0 0.0 0.0	0.7 1.5 0.8 1.0	0 0 0 0	
.E Career Climbers	2.E.18 2.E.19 2.E.20	Career driven young families First time buyers in small, modern homes Mixed metropolitan areas	627 397 0	4.0 2.5 0.0	1.9 3.3 1.0	212 77 0	
Comfortable Communities F. Countryside Communities	3 F 21	Farms and cottages	94	0.6	1.5	40	_
.G Successful Suburbs	3.F.22 3.F.23	Older couples and families in rural areas Owner occupiers in small towns and villages	113 733	0.7 4.7	1.1 3.2	67 147	
.H Steady Neighbourhoods	3.G.25	Comfortably-off families in modern housing Larger family homes, multi-ethnic areas Semi-professional families, owner occupied neighbourhoods	317 0 1,146	2.0 0.0 7.3	2.6 0.8 2.4	76 0 301	
3.I Comfortable Seniors	3.H.27 3.H.28 3.H.29	Suburban semis, conventional attitudes Owner occupied terraces, average income Established suburbs, older families	569 8 416	3.6 0.1 2.6	3.4 1.6 2.3	105 3 114	<u>—:</u>
	3.I.30 3.I.31	Older people, neat and tidy neighbourhoods Elderly singles in purpose-built accommodation	753 137	4.8 0.9	2.4 0.5	198 178	
3.J Starting Out	3.J.32 3.J.33	Educated families in terraces, young children Smaller houses and starter homes	41 652	0.3 4.1	2.1 2.3	12 184	
Financially Stretched K Student Life							
I.L Modest Means	4.K.34 4.K.35 4.K.36	Student flats and halls of residence Term-time terraces Educated young people in flats and tenements	0 0 0	0.0 0.0 0.0	0.4 0.3 1.7	0 0 0	
	4.L.38 4.L.39	Low cost flats in suburban areas Semi-skilled workers in traditional neighbourhoods Fading owner occupied terraces High occupancy terraces, culturally diverse family areas	273 365 397 0	1.7 2.3 2.5 0.0	1.4 2.6 2.9 1.0	123 88 88 0	_
M Striving Families	4.M.42 4.M.43	Labouring semi-rural estates Struggling young families in post-war terraces Families in right-to-buy estates Post-war estates, limited means	1,070 133 25 134	6.8 0.8 0.2 0.9	1.6 1.7 2.1 2.2	426 51 8 39	
.N Poorer Pensioners	4.N.45 4.N.46 4.N.47	Pensioners in social housing, semis and terraces Elderly people in social rented flats Low income older people in smaller semis Pensioners and singles in social rented flats	114 136 205 50	0.7 0.9 1.3 0.3	0.8 1.1 2.3 1.8	92 80 57 18	
Urban Adversity O Young Hardship	F. C. 15	Variable and the state of the s		2.2			
.P Struggling Estates	5.0.50	Young families in low cost private flats Struggling younger people in mixed tenure Young people in small, low cost terraces	134 198 0	0.9 1.3 0.0	2.1 1.7 2.3	40 72 0	
	5.P.54 5.P.55	Poorer families, many children, terraced housing Low income terraces Multi-ethnic, purpose-built estates Deprived and ethnically diverse in flats Low income large families in social rented semis	62 0 0 0 82	0.4 0.0 0.0 0.0 0.5	1.6 0.9 1.2 0.8 1.6	24 0 0 0 32	
Q Difficult Circumstances Not Private Households	5.Q.58	Social rented flats, families and single parents Singles and young families, some receiving benefits Deprived areas and high-rise flats	172 93 79	1.1 0.6 0.5	1.5 1.8 2.0	72 33 25	=
R Not Private Households	6.R.61	Active communal population Inactive communal population Business areas without resident population	3 94 0	0.0 0.6 0	0.1 0.3 0	33 217 0	
	0.11.02	Total households	0	U	U	U	





DOMINANT ACORN GROUP - HOUSEHOLDS

 $@\ 2021\ CACI\ Limited\ and\ all\ other\ applicable\ third\ party\ notices\ (Acorn)\ can\ be\ found\ at\ www.caci.co.uk/copyright notices.pdf$

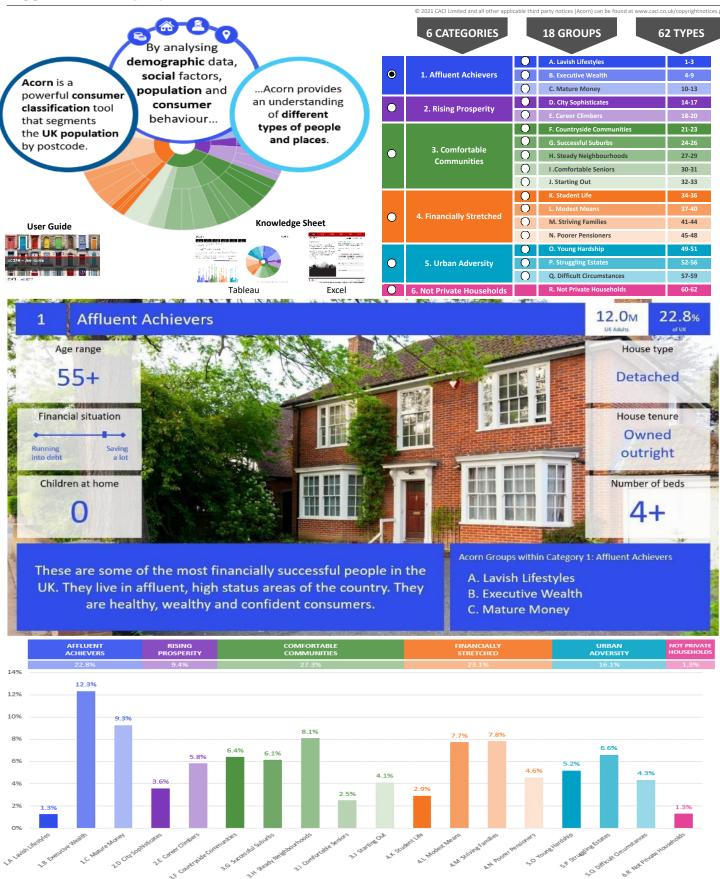
ATLT_EagleSN6 8TF (15 min contour) Source: OS Open Data 2018 Area: Dominant Acorn Category Fairford 0 % Affluent Achievers Lechlade-on-Thames 0 % Rising Prosperity % Comfortable Communities % Financially Stretched 0 % Urban Adversity Faringdon Dominant Acorn Group **Acorn Groups** Cricklade 1.A Lavish Lifestyles 1.B Executive Wealth Highworth 1.C Mature Money 2.D City Sophisticates 2.E Career Climbers 3.F Countryside Communities 3.G Successful Suburbs 3.H Steady Neighbourhoods 3.I Comfortable Seniors 3.J Starting Out Wantage 4.K Student Life 4.L Modest Means 4.M Striving Families 4.N Poorer Pensioners 5.0 Young Hardship 5.P Struggling Estates 5.Q Difficult Circumstances 6.R Not Private Households n Bassett Area boundary







ACORN - WHAT IS IT?



United Kingdom